
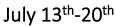
Handmade, Homegrown, and Farm Fresh Keokuk County Expo Fair 2025



1st Place Drawing Winners: Bentlee Rush and Rylann Clubb, Stick to It





Fair Book with 4-H/FFA Rules and Schedules

(https://extension.iastate.edu/keokuk/)

FairEntry (http://keokukcountyexpo.fairentry.com)

Open Class Information (expokeokukco.com)





Table of Contents

Keokuk County Extension Staff, Council, Expo Fairboard	4
4-H Clubs & Leaders, FFA Chapters & Advisors, County Council	5
Expo Fairgrounds Information	6
Clover Kids Opportunities	7
Iowa Exhibitor Youth Code Of Ethics	11
4-H/FFA Department Rules & Regulations	14
4-H & FFA Static Exhibit Classes	18
4-H Clothing Event Classes & Rules	34
4-H Communication Classes & Rules	38
Livestock Eligibility & General Rules	43
IDALS Animal Exhibition Requirements	47
Dog Obedience Department	49
Pet Department	53
Rabbit Department	54
Poultry Department	55
Horse & Pony Department	59
Swine Department	65
Bucket Bottle Department	70
Sheep Department	73
Goat Department	79
Beef Department	82
Carcass Contest Department	94
Herdsmanship Contest	98
4-H Clubs Flowerpot Contest	99
Basket Silent Auction	99
2025 Keokuk County Expo Queen Contest Rules	100
2025 Keokuk County Exposition Open Classes	104
2025 Fair Schedule	117

Iowa State University Extension-Keokuk County Staff

Ashley Yedlik

County Youth Coordinator

Emily Belvel

Program Coordinator

Kelly Albert

County Director

Staff Continued

Katharinna Bain

Region 19 Director

Cherry Sandeen

4-H Youth Program Specialist

Rebecca Vittetoe

Field Agronomist

Ryan Drollette

Farm Management Specialist

Patrick O'Malley

Horticulture Specialist

Patrick Wall

Beef Field Specialist

Matt Romoser

Swine Field Specialist

Larry Tranel

Dairy Field Specialist

Dawn Dunnegan

Human Sciences Specialist,

Family Wellbeing

Hailey Walker

Human Sciences Specialist,

Family Wellbeing

Mary Weinand

Community Development Specialist

Keokuk County Extension Council

Mike Bensmiller: Chair,

Sigourney

Janis Collins: Vice Chair, What

Cheer

Brian Kitzman: Treasurer,

Gibson

Shirley Holm: Secretary,

Sigourney

Steve Menke: Harper

Clint Mikesell: Webster

Carla Dumont: Ollie

Justin Abell: Sigourney

Heather Bombei: Delta

Keokuk County Expo Board

Ron Collins: President

Neil Wehr: Vice President

Heather Snedigar: Secretary

Carolyn Holm

Rick Landgrebe

Autumn Walker

Alisca de Regnier

Liz Gann

Julie Wilson

Karen Morris

Stephen Clarahan

Chad Heisdorffer

Lisa Richardson

Adam de Regnier

Brian Fakins

Brian Eakins

4-H Clubs & Leaders

Food Club

Trisha Parizek Chuck Gent

Keswick Klover

Leaves

Trisha Parizek

Lafayette Feeders

Tina Frank

Kyle Huber Tyler Bayliss

Liberty Leaders

Lindsey Gillespie

Valerie Sieren

Patriotic Panthers

Sharon Fritchen

Riverside

Amber Thompson

David Weber

Amanda Seeley

Seamrippers

United Christina

Montgomery

Sheila Ferree

Stick To It

Mallary

Snakenberg
Brys Snakenberg

FFA Chapters & Advisors

English Valleys

Kristin Fisch

Keota

Zach Jamison

Pekin

Juston Lamb

Sigourney

Jerry Driscoll

Tri-County

Sierra Latcham

2024-2025 4-H County Council

Brianna Belvel
Makenzie Belvel
Carley Clarahan
Madison Fry
Tierney Greiner
Cael O'Rourke
Teagan Swearingen
Adalynne Tremmel
Jolie Wehr
Brayden Wood

Clover Kids Clubs & Leaders

Keokuk Kind

Makenzie Belvel

Keota Clover Kids

Madison Adam

Little Liberty

Leaders

Megan Morrison Bri Clarahan

Sigourney Clover

Kids

Alyssa Ingle

Sigourney Sprouts

Meg Cason
Heather Collins


Pekin Clover Kids

Makenzie Belvel

Tri-County Clover Kids

Ashley Yedlik

Expo Fairgrounds Information



Food Stand Hours

Monday 8:30 AM - 12:00 PM Tuesday 8:30 AM - 7:00 PM Wednesday 8:30 AM - 3:30 PM (closed to prep for family meal) Thursday 8:30 AM - 4:30 PM Friday 8:30 AM - 4:30 PM

Exhibit Building Hours

SHOW RING

EXHIBIT

EXTENSION

Monday 8:30 AM - 12:00 PM *building will be closing at noon to anyone finished with judging*

Tuesday 8:30 AM - 7:00 PM Wednesday 8:30 AM - 7:00 PM Thursday 8:30 AM - 9:00 PM Friday 8:30 AM - 5:00 PM Saturday 8:30 AM - 5:00 PM

Restrooms are in the northeast side of the Exhibit Hall and on the southeast side of the Figure 8 Racetrack.

Food is available at the Concession Stand inside the east end of the Exhibit Hall.

Clover Kids Opportunities

Children MUST be documented members of Keokuk Kind, Keota Clover Kids, Little Liberty Leaders, Sigourney Clover Kids, Sigourney Sprouts, Pekin Clover Kids, or Tri-County Clover Kids in 4-HOnline to participate and MUST have attended a minimum of 4 meetings/events within the 10-month period (September-June) to participate in the activities listed here. Clover Kids will show in a non-competitive manner and will receive participation ribbons. All Clover Kids (minus Static Exhibit Judging) must be signed up through Jotform. Planting Day Sign-Up Link: https://go.iastate.edu/1IKXTN. All Other Opportunities Sign-Up Link: https://go.iastate.edu/EEWCBP.

Clover Kids Static (Indoor) Exhibit Judging

Indoor Exhibit Judging: Monday, July 14th from 8:30 to 11:30 am in the Extension Office

Superintendent: Karen Greiner, Crystal Stoner, Jennifer McBeth Clarahan

Rules

- 1. Each Clover Kid is encouraged to bring up to **three** indoor exhibits.
- Each club is assigned a time slot. Judging will be on a first come, first served basis within the time of your club's assigned slot. The Extension Staff determines your club's time slot by club size each year. The time is non-negotiable. If you cannot attend your club's spot for any reason, please contact the Extension Office at (641) 622-2680.

Judging Schedule for 2025

8:30-9:30 AM –Keokuk Kind, Sigourney Clover Kids, & Keota Clover Kids 9:30–10:30 AM – Sigourney Sprouts & Tri-County Clover Kids 10:30–11:30 AM – Little Liberty Leaders & Pekin Clover Kids

Clover Kids Planting Day & Gardener Fest

Planting Day: Sunday, April 13th at 2:00 PM at the Expo Hall **Gardener Fest:** Tuesday, July 15th at 5:00 PM in the Show Ring

Superintendent: Kelly Albert

This is an opportunity for Clover Kids to get to work with plants and showcase what they learn along the way! Keokuk County Master Gardeners will meet with interested Clover Kids for a Planting Day at 2:00 PM on Sunday, April 13th. Seeds will be provided. *Please sign up by Friday, April 4th*. Clover Kids will bring the plant they've grown since Planting Day to the Clover Kid Gardener Fest at 5:00 PM on Tuesday, July 15th, in the Show Ring.

Rules

- 1. One entry allowed per Clover Kid.
- 2. A planting container and seeds will be provided to each Clover Kid who attends.
- 3. Clover Kids will choose the seeds to plant in their container.
- 4. Clover Kids will transplant their plants at the appropriate time into a larger pot.
- 5. Clover Kids will track their green thumb experiences in a gardener journal provided.
- 6. Clover Kids are encouraged to attend the Clover Kids Gardener Fest even if their plant doesn't survive.

Clover Kids Graduation Ceremony

Graduation: Tuesday, July 15th at 6:00 PM in the Show Ring

Superintendent: Kelly Albert

Clover Kids Graduation is for any active Clover Kid completing 3rd grade in the current year. Each child will receive special recognition and a certificate to honor them for completing their years in the Clover Kid program and preparing them for 4-H. A photo opportunity and light reception will follow. *To participate in the Graduation Ceremony, please sign up by May 15th*.

Clover Kids Dog Obedience Show

Show: Wednesday, July 16th during the 1:00 PM 4-H Dog

Obedience/Agility Show in the Show Ring.

Superintendent: Colleen Donald

Dog Obedience Training: May 6th, May 14th, May 20th, May 28th, June 3rd, June 11th, June 17th, June 25th at 6:00PM, with an optional practice show on TBD.

This is an opportunity for Clover Kids to not only show their dog, but also to participate in obedience training from May until Expo fair.

Rules

- 1. ONLY 3RD GRADERS are allowed to participate.
- 2. Exhibitor must sign up their dog in this show by May 15, 2025.
- 3. Exhibitor will NOT strike or use harsh means of disciplining dogs.
- 4. Clover Kids may NOT show a dog that is larger than the Clover Kid themselves.
- 5. All dogs must be on a leash at all times.
- 6. Vaccinations must be up to date. A copy of the dog's current rabies certificate must be presented to the Extension Office before the first training.
- 7. Dogs must have attended a minimum of 4 of the obedience practices to be eligible to show at Expo.
- 8. All Clover Kids and dogs will show in one class together.
- 9. Dogs should be a minimum of 6 months of age before starting the obedience program.

Clover Kids Pet Show

Show: Tuesday, July 15th at 9:30 AM in the Commercial Building. Check-in of pets will take place from 9:00-9:15 am inside the Commercial Building.

Superintendent: Dr Rhonda Wehr

This is an opportunity for Clover Kids to exhibit their favorite pets. Clover Kids will have the opportunity to show the audience their pet and speak with a judge regarding nutrition, grooming, or special behaviors *Pre-registration is required by May 15th*.

<u>Rules</u>

- Clover Kids enrolled in the Pet Show must complete a pet journal.
 Journals can be picked up at the Extension Office. Please bring your completed journals to the Clover Kids Pet Show.
- 2. No dogs are allowed to participate in the Clover Kids Pet Show.
- 3. Clover Kids' Pet Show animals are only allowed on the Expo

- fairgrounds during the entry and show time.
- 4. All pets must come properly restrained or contained. Appropriate examples include on a leash or in a box, cage, or bowl.
- 5. Livestock animals such as swine, horses, cattle (beef and dairy) are NOT to be shown in the Clover Kids' Pet Show. All other animals must be less than 100 pounds to be shown.
- 6. Possible animals for show include cats, rabbits, gerbils, guinea pigs, hamsters, mice, turtles, fish, birds, snakes, etc.
- 7. Any female animal in season cannot be shown.
- 8. An adult must supervise Clover Kids and their pets at all times. The adult is responsible for both the Clover Kid and pet.
- 9. No animal shall be larger than the Clover Kid themselves.
- 10. Cats must have a current rabies certificate (the same health requirements as the 4-H Dog and Pet Show apply here). A copy must be in the Extension Office by July 1st.

Clover Kids Bucket Bottle

Show: Friday, July 18th at 3:00 PM

Check-in: Wednesday, July 16th from 11:00 AM-12:00 PM.

Superintendent: Karen Greiner, Crystal Stoner, Jennifer McBeth

Clarahan

The Keokuk County Clover Kids Bucket Bottle Show is designed with the purpose of introducing future 4-H members to sheep, goat, and beef projects, while educating the responsibilities of owning and taking care of a 4-H animal. If a child takes no part in the responsibilities of care for the animal and does not take the time to learn about the animal, the purpose of the Clover Kids Bucket Bottle Show is defeated.

<u>Rules</u>

- 1. ONLY youth in 3rd grade can exhibit calves. NO EXCEPTIONS!
- Clover Kid Bucket Bottle lambs, goats, and calves arrive with other livestock between 11:00 AM –12:00 PM Wednesday, July 16th.
 Clover Kids and a parent will need to be at their animal's pen from 11:00 AM 12:00 PM to be checked in by the department superintendent with their project journal.
- 3. Clover Kid bucket bottle calves are eligible to be shown as return

- bucket bottle calves the next year.
- 4. Lambs/goats/calves must be born between January 1st, 2025, and April 30th, 2025, and must be in the member's possession by May 15th.
- 5. All Clover Kids bucket bottle **sheep and goats** MUST have a Scrapie tag and all Clover Kids bucket bottle **calves** MUST have a 4-H or 840 tag to be on Expo fairgrounds. 4-H tags are available at the Keokuk County Extension Office. First tag is free after that is a fee.
- MALE LAMB/GOATS MUST BE CASTURATED, calves not mandatory.
- 7. Entries will be shown at halter.
- 8. Youth MUST sign-up **by May 15**th to enter the calf, lamb, or goat.
- Clover Kids exhibitors will only be allowed to show one animal in the Clover Kids Bucket Bottle Show. K-3rd are allowed to show bucket bottle lambs or goats. ONLY youth in 3rd grade can exhibit calves.
- 10. Any signs of disease/infection will be addressed by the fair vet and superintendents. If an animal is asked to leave, we still encourage the Clover Kid to participate in the show.
- 11. Each Clover Kid will have a pen marked with a stall card with child's name on it. Stall cards are to be above pen at all times.
- 12. Clover Kid members WILL NOT be able to take any random lamb, goat, or calf out of its pen and use it to show at the Expo. For example: A Clover Kid cannot decide the day of the show they want to show a family member or friend 4-H members' animal in the Clover Kids Bucket Bottle Show.
- 13. Animals cannot leave the fairgrounds until after 7:00 AM on Sunday, July 20th, unless permitted by barn superintendent or advised by a vet.

Iowa Exhibitor Youth Code Of Ethics

Youth are expected to be sincere, honest, and act in a sportsmanlike way at all times. Youth represent the entire program and their behavior reflects on their parents, leaders, club, and the entire youth program. All adults involved with the youth program, leaders as well as parents, are expected to set positive examples and serve as positive

role models by what they say and do. Any youth who breaks the Code of Ethics or allows another person (adult or peer) to talk them into violating the Code of Ethics agrees to forfeit all prizes, awards, and premiums. The youth may also be prohibited from exhibiting at this and future exhibitions, including the Iowa State Fair and other county, state, or regional exhibitions.

Youth agree to follow these guidelines:

- 1. I will do my own work, appropriate for my age and physical and mental development. This includes research and writing of exhibit explanations, preparing exhibits (such as sewing, cooking, refinishing, etc.), and care and grooming of animals, etc. Adult assistance should help guide and support me, not do it for me.
- 2. All exhibits will be a true representation of my work. Any attempt to take credit for other's work, alter the conformation of animals, or alter their performance is prohibited. Copyright violation or allowing others to complete your exhibit is considered misrepresentation and is prohibited.
- 3. I will treat all people and animals with respect. I will provide appropriate care for animals.
- 4. I will present exhibits that are safe for consumption. All food exhibits will be safe to exhibit and for judges to evaluate. Other exhibits will be safe for judges to evaluate and for exhibition.
- 5. All food animal that may be harvested immediately following the show shall be safe for consumers and shall have met all withdrawal times for all medications and be free of violative drug residue.
- 6. If any animal requires medical treatment while at the fair or exhibition, only the Official Fair Veterinarian may administer the treatment. All medications that are administered shall be done according to the label instructions of the medication used.
- 7. My animal's appearance or performance shall not be altered by any means, including medications, external applications, and surgical procedures. Any animal that is found to have changed its appearance or its performance shall be disqualified from the show, and have penalties assessed against the exhibitor, parent and/or guardian by the management of the fair or exhibition.
- 8. I will follow all ownership and possession rules and, if requested, will provide the necessary documentation.

- 9. I will follow all livestock health requirements for this fair or exhibition, according to the state health requirements as printed in the premium book of the fair or exhibition. I will provide animal health certificates from a licensed veterinarian upon request from the management of the fair or exhibition.
- 10. By entering an animal in this fair or exhibition, I am giving consent to the management of the fair or exhibition to obtain any specimens of urine, salvia, blood, or other substances from the animal to be used in testing. If the laboratory report on the analysis of any sample indicates a presence of forbidden drugs, this shall be evidence that such substance has been administered to the animal either internally or externally. It is presumed that the sample tested by the laboratory to which it is sent is the one taken from the animal in question, its integrity is preserved and all procedures of said collection and preservation, transfer to the laboratory and analysis of the sample are correct and accurate and the report received from the laboratory pertains to the sample taken from the animal in question and correctly reflects the condition of the animal at the time the sample was taken, with the burden on the exhibitor, parent and/or guardian to prove otherwise.
- 11. I am responsible for my exhibit, and I will not allow others to violate this Code on my behalf. By entering an exhibit at this fair or exhibition, I will accept any disciplinary action taken by the management of this fair or exhibition for any violation of this Code of Ethics and any other rules of competition of the fair or exhibition without recourse against the fair or exhibition.
- 12. I want my exhibit to be an example of how to accept what life has to offer, both good and not so good, and how to live with and learn from the outcome.
- 13. I will not be involved in any illegal activities while participating in 4-H and FFA events, including but not limited to alcohol, tobacco, or drug use.
- 14. I agree to conduct myself in an honest, ethical, and upstanding manner, and I understand that disciplinary actions will result if these rules are violated. I understand that I am expected to represent the program in a positive manner. I have read, understand, and agree to follow this Code of Ethics and any other

rules of competition of the fair or exhibition as printed in its premium book.

4-H/FFA Department Rules & Regulations

This department is open to youth who are participating in 4-H youth development programs conducted by Iowa State University Extension and Outreach. All exhibitors are responsible to read and comply with the Iowa State Fair/Keokuk County Expo Fair general exhibit rules, 4-H general rules and regulations, and all 4-H department exhibit class rules and regulations.

- 1. 4-Her must be enrolled in 4-H in Keokuk County by May 15th of the current program year and have attended 6 club meetings/4-H events in the 4-H year (September 1st through July 1st) to be eligible to show.
- 4-H/FFA member must have signed the Keokuk County 4-H Youth Code of Ethics in 4-HOnline to participate at the Keokuk County Expo Fair.
- 3. If your child needs special / Reasonable Accommodations to participate in any program, please contact Regional Director, Katharinna Bain: kbain@iastate.edu
- 4. To advance to the Iowa State Fair, exhibits and exhibitors must be present for conference judging, unless previous approval is granted by the Keokuk County Extension Council.
- 5. All exhibitors are responsible to read and comply with the Iowa State Fair General Exhibit rules for the exhibit to be eligible for Iowa State Fair participation.
- 6. Eligible exhibits are an outgrowth of work done as a planned part of the 4-H'ers participation in 4-H projects or programs during the current 4-H year. Exhibits can be done as an individual or group and may represent all or part of the learning in the project of the program.
- 7. The 4-H'ers goal and applicable exhibit standards will form the basis of the evaluation process. Evaluation criteria will include demonstrated learning, workmanship, and techniques, and general appearance and design. Exhibitors will receive oral and written

- evaluation comments on the exhibits and a blue, red, or white ribbon will be awarded. Refer to exhibit class evaluation rubrics for detailed evaluation criteria in each class. Rubrics are located on each 4-H Projects page at www.extension.iastate.edu/4h/exhibit-tip-sheets.
- 8. To exhibit at Expo Fair, each exhibit must have an entry tag with the exhibitor's name, club name, class number, and grade just completed. These will be printed from FairEntry by Extension Staff and provided as exhibitors come to judging.
- 9. A written report, audio recording, or video recording is to be included as part of each exhibit. Audio or video should not be longer than 10 minutes and must be uploaded to YouTube. The exhibitor should respond briefly to the following questions about the exhibit:
 - a. What did you plan to learn or do? (What was your exhibit goal(s)?)
 - b. What steps did you take to learn or do this?
 - c. What were the most important things you learned?
 - d. **Special note:** Please check for additional requirements in exhibit classes for clothing and fashion, food and nutrition, home improvement, photography, visual art, 4-H poster communication, and personal development classes.
- 10. All judges' decisions are final.
- 11. If the exhibitor chooses a display to illustrate what was learned:
 - a. Posters may not exceed 24" x 36" in size.
 - b. Chart boards, graph boards, project presentations boards, model displays, etc. may not exceed 48" x 48" in size.
 Maximum size is determined by measuring the flat (unfolded) dimensions.
 - c. Display boxes may not exceed 28" x 22" in height or width and 12" in depth.
 - 12. Endangered, threatened, and "special concern" plants and animals (including insects), or songbird feathers and nests may NOT be used in any exhibit. Game animals legally taken are acceptable, with the exception of any hogs (Sus species) per State Law. Live specimens of noxious weeds or invasive species are NOT permitted in any exhibit. Dried specimens are acceptable to use in exhibits, however viable noxious/invasive plant seeds shall not be included.

(Links to specific information below)

- a. State-listed animals: https://www.legis.iowa.gov/docs/ACO/rule/571.77.2.pd
- State-listed plants: https://www.legis.iowa.gov/docs/ACO/rule/571.77.3.pd
 f
- c. Iowa Noxious weed list: Iowa Code Section 317.1A
 (2022) Noxious weeds. :: 2022 Iowa Code :: US Codes and Statutes :: US Law :: Justia
- 13. Copyrighted materials and designs may not be used in an exhibit that is presented as original work by the exhibitor. Exhibitors must include permission form the copyright holder/owner when using copyrighted material. Exhibitors must give proper credit to original source of all materials/designs used in exhibits. (See special rules for Visual Arts and general copyright information for 4-H'ers).
- 14. Exhibits that do not comply with the class description, size guidelines, copyright restrictions, safety, and approved methods may be disqualified and will not put on public display. These exhibits will not be eligible to advance to the lowa State Fair.
- 15. It's acceptable if a 4-H'er has set a goal(s) that can be accomplished by both a classroom assignment and an outgrowth of a 4-H project goal. The intent is that a predetermined 4-H goal has been set. Example: Class assignment was to design a banner. 4-H goal: to make the banner for use in exhibitor's room. The 4-H'er must realize that the evaluation criteria and exhibit guidelines for each opportunity will be different and should prepare the required support information accordingly.
- 16. Participants in 4-H special interest and school enrichment educational programs are eligible to exhibit at fair in classes related to the program topic. Exhibitors must meet the eligibility grade requirements and develop the exhibit as a result of their goal from participation.
- 17. Clover Kids are encouraged to bring their projects to Expo Fair during Exhibit Building Judging (see page 6 for times). Clover Kids are encouraged to bring up to 3 projects for display. Participation ribbons will be awarded for each item exhibited. Ribbons should

- remain with the exhibit until the project is picked up after the Expo Fair has ended.
- 18. Premiums will be paid based on ribbons awarded. Each Blue, Red, or White ribbon will receive the following premium: Purple & Blue \$3.00, Red \$2.00, White \$1.00.
- 19. No exhibits will be allowed to compete for premiums that is not presented to a judge on that Monday. The exhibits must be picked up from the Exhibit Hall by 9:00 AM on Sunday, July 20th. Members or leaders should pick up their club exhibits at that time or make other arrangements.
- 20. Management will not be responsible for loss or damage of exhibits.
- 21. Parents and helpers will only be allowed in the conference judging area to move exhibits.
- 22. There is no limit on the number of exhibits a member can exhibit, if they are in completion of different project goals, except photography. To plan exhibits, 4-H'ers are encouraged to use project guides and manuals and program materials to determine goals and learning experiences. Some project manuals include specific suggestions and procedures. An exhibit can represent an idea, a part, or all learning involved in the respective project or program. Photography exhibitors will be limited to 10 photography exhibits.
- 23. To advance to the Iowa State Fair, exhibitors must have completed 5th-12th grade (or the equivalent). Exception: group exhibits from an entire club may include 4th grade members.
- 24. All exhibits selected to move on to the Iowa State Fair must reach the 4-H Exhibits Building by 3:00 PM on **Tuesday, August 6th.**Participants will receive letters stating the deadline for delivery to the Keokuk County Extension Office prior to the date listed above. Large items are required to provide alternative transportation and arrive at the 4-H Exhibit Building at the designated check in time specified on the letter. Exception: Exhibitors participating in alternative evaluation/education learning experiences will enter exhibits as determined for program participation.
- 25. Please visit http://www.extension.iastate.edu/4h/page/exhibit-tip-sheets for more information on each project and information specific to fair entry. Specifically, project tip sheets and evaluation

forms.

26. Active members of FFA are eligible to show up through the summer of the year they graduate high school.

4-H & FFA Static Exhibit Classes

- 1. **Exhibits must be entered into FairEntry by July 12th, 2025**. Website is http://keokukcountyexpo.fairentry.com.
- 2. **Entry Tags:** Must be attached to ALL exhibits/projects for judging on Monday, July 14th. Fair Entry tags will be handed out at check in that morning.
- 3. When entering exhibits into FairEntry, a detailed description of the exhibit is required.

Static Exhibit Judging

Judging: Monday, July 14th from 8:30 AM to 12:00 PM in the Exhibit Hall

Superintendent: County Extension Staff

Rules

- 1. Each club is assigned a time slot.
- 2. Judging will be on a first come first served basis within your club's assigned slot.
- 3. The Extension Staff determines your club's time slot by the club size each year.
- 4. The time is non-negotiable. If you cannot attend your club's spot for any reason, please contact the Extension Office at (641) 622-2680.

Judging Schedule for 2025:

8:30-9:30 AM - Patriotic Panthers, Riverside

9:30-10:30 AM - Food Club, FFA members, Lafayette Feeders, Stick to It 10:30-11:30 AM - Keswick Klover Leaves, Liberty Leaders, Seamrippers United

- Leaders are welcome to come in on Sunday or Tuesday morning to decorate their table if they choose.
- 2. Exhibits will be dismissed on the morning of Sunday the 20th.
- Iowa State Fair selections will be made after judging is complete.
 Only designated superintendents and Extension staff should

remain in the building during State Fair judging. All others will be asked to leave.

- 4. The building will reopen to the public Tuesday at 8:30 AM.
- 5. Should one of your items qualify for Iowa State Fair, if there is not room in the Extension Staff vehicle, the family is responsible for transporting the item to and from the Iowa State Fair fairgrounds.

Horticulture Department - County Only - Dark Blue Color Tag

Horticulture Special Rules

- 1. All entries in this department must have been grown by the exhibitor as a 4-H Project.
- 2. Exhibitors are to arrange their own entries and are responsible for their exhibits to be maintained and in good condition throughout the fair.
- 3. All exhibits must be labeled with the variety name (cultivar) and class name to be listed on entry tag.
- 4. Specimens are to be prepared for exhibit should use guidelines in 4-H 462 "Harvesting and Preparing Vegetable for Exhibit" https://store.extension.iastate.edu/product/394, or use 4-H 464, "Preparing Cut Flowers and Houseplants for Exhibit" for flowers https://store.extension.iastate.edu/product/400.
- 5. Those participants wishing to exhibit at the Iowa State Fair need to contact the Extension Office for the correct class listing and number specific to the Iowa State Fair only.

Horticulture Classes

• Class 410, Individual Vegetable Plate – Exhibits should be displayed on paper plates (provided by exhibitor). Exhibits may come from the following choices: Beans, either snap, or yellow wax, 6 pods; Beets, 3 specimens; Cabbage, either round, or red, 1 head; Carrots, 3 specimens; Cucumbers, either for slicing (6-8 inches) or dill (5 inches), 2 specimens; Cucumbers, for pickling, 5 specimens; Onions, either red, white or yellow, 3 specimens; Peppers, bell or sweet or green or any other sweet variety, 2 specimens; Peppers, hot, any variety, 3 specimens; Potatoes, white or red, 3 specimens; Squash, summer, any variety, 2 specimens; Sweet corn, 3 ears (exhibited with husks open on one side);

- Tomatoes, red slicing type, 3 specimens; Tomatoes, cherry type, 10 specimens; Herbs, any variety, 1 sprig; **Any other vegetable, refer to guidelines in 4-H 462.**
- Class 420, Vegetable Tray Exhibit consists of at least 5 different types of vegetables displayed
- Class 430, Single Stem Flower
- Class 440 Houseplants Member must own plant for at least THREE months.
- Class 450, Garden Flower Arrangement Arrangement created by member using fresh or dried flowers. Flowers in arrangement must be grown by exhibitor in a home garden.

Animal Department – Peach Tag

- Class 10110, Animal Science An exhibit (other than the animal itself) that shows the learning about a large or small animals including beef, dairy cattle, dairy goats, dogs, horse and pony, llamas, meat goats, pets, poultry, rabbits, sheep, swine, etc.
 Ownership of an animal is not required.
- Class 10120, Veterinary Science An exhibit that shows learning about keeping animals healthy, animal diseases, animal/human interaction, or other learning related to Veterinary Science.

Agriculture & Natural Resources Department - Red Tag Agriculture and Natural Resources Special Rule:

- 1. Exhibits must be ready for display (artwork framed, wall hangings and pictures ready to hang, etc.) or the member must explain how a larger, heavier exhibit will be displayed. Make sure hangers are strong enough to support the item. Command Strips or other quick attach products are usually not adequate hangers. Items not ready for display will be dropped one ribbon placing.
- Class 10210, Crop Production & Plant Science An exhibit that shows learning about growth, use, and value of field crops; plant growth; soils and soil fertility; or any other learning related to crop production and plant science.
- Class 10220, Conservation, Environment and Sustainability An exhibit that shows the connections between humans and their

- environment including energy, energy conservation, stewardship, conservation, creating habitat, etc.
- Class 10222, Entomology An exhibit (excluding live specimens)
 that shows learning or is an outgrowth of an entomology or bee
 project experience. Includes specimen collections and may include
 products (for example honey) or equipment as part of the display.
- Class 10224, Fish and Wildlife Any exhibit that shows learning about a fish and/or wildlife project or program such as identification, habitats, harvest, taxidermy, etc. Any specimens must have been legally taken and must include information about date and location of harvest, or who the specimen was acquired from if not self-harvested. Feral pigs (including Russian/European Boar) are NOT permitted in taxidermy exhibits.
- **Class 10226 Forestry** An exhibit, including collections, that shows learning from participation in a forestry project or program.
- Class 10230, Horticulture & Plant Science An exhibit that shows learning about the growth, use, and value of plants, soils, small fruits production, vegetable and flower gardens, plant nutrition, careers, etc. This class includes Fairy Gardens.

 (Garden crops and herbs are exhibited in classes in the 4-H Horticulture Department)
- Class 10235, Home Grounds Improvement An exhibit that shows learning about landscape plans, selection of landscape plants, ornamental garden features, home yard improvement, storage sheds, careers, etc.
- Class 10240, Outdoor Adventures An exhibit that shows learning about backpacking, biking, camping, canoeing, fishing, hiking, or other outdoor activities.
- Class 10250, Safety and Education in Shooting Sports An exhibit that shows learning about safe and responsible use of firearms and archery equipment or wildlife management. (The exhibit may not include actual firearms or live ammunition. Archery equipment is allowed if the tips are removed from the arrows).

 Class 10260, Other Agriculture and Natural Resources - An exhibit that shows learning about agriculture or natural resources and does not fit in any of the classes listed above.

Creative Arts - Light Pink Tag

Visual Arts Special Rules

- 1. Exhibits must be ready for display (artwork framed, wall hangings and pictures ready to hang, etc.) or the member must explain how a
- 2. larger, heavier exhibit will be displayed. Make sure hangers are strong enough to support the item. Command Strips or other quick attach products are usually not adequate hangers. Items not ready for display will be dropped one ribbon placing.
- 3. Exhibits made from kits or preformed molds will not be accepted. Exception: Preformed molds (greenware, whiteware) may be used to provide the appropriate surface for a process technique or application of original design.
- 4. If the exhibit is a finished art object, the source of inspiration of the design, design sketches, or other process for creating the object and design must be included. For additional information, see the Visual Arts and Design Elements & Art Principles Exhibit Tip Sheets at www.extension.iastate.edu/4h/exhibit-tip-sheets.
- 5. If the exhibit is a finished art object, information must be included explaining the application of design elements and art principles used in creation of the work.
- 6. Original works of art must be a creative expression of a design unique to the artist or represent a significant modification to an existing design to make a new and original statement by the artist.
- 7. Exhibition of derivative works created by a 4-H member is prohibited without the written permission of the original copyright holder/owner. Use of copyrighted or trademarked designs, images, logos, or materials in 4-H visual arts exhibits is prohibited unless written permission has been obtained from the copyright or trademark holder/owner. For additional information, see 4-H

Exhibit Copyright Information at https://www.extension.iastate.edu/4h/visual-art.

Visual Arts Classes

- Class 10310, Music An exhibit that shows learning about musical performance, composition, arrangements, instruments, musical styles, or history. If submitting a video or musical arrangement, it must be uploaded to YouTube.
- Class 10350, Visual Arts: Original Art An exhibit that showcases the skills you have developed in one or more mediums. Original art is a one-of-a-kind, non-replicable design of your creation. By using one medium or a combination, an individual creates an authentic work of art that is not recognizable as another's work. You must explain the application of the most relevant design elements(s) and art principle(s) featured in this exhibit. Describe your inspirations, reasons, feelings, and/or motives for creating this work of art.
 - Class 10355, Visuals Arts: Design, Process or Technique Exploration – This class emphasizes process and provides the opportunity to explore a medium, practice a skill, or study and apply elements and principles of art and design. This class is for experimenting with and practicing skills in different mediums. An explanation of the application of design elements or art principles used when making the exhibit must be included. This exhibit may be an object, portfolio, display, poster, or organized sketchbook. If a non-original design source is used, its origin (where the idea was found, any pictures, sketches, etc.) must be credited, acknowledged, or have copyright permission obtained. See Visual Arts Special Rule #5 and #6.
- Class 10360, Visual Arts: Other Visual Art Ideas/Topics Exhibits
 might include the study and research about an individual artist,
 style, craft, business, or marketing process, planning group tour,
 career options, etc.

Creative Art - Photography - Green Tag

Photography Special Rules

- 1. Limited to 10 photography entries in class 10320.
- 2. Photographs may be either black and white or color. Photographs must have been taken since the 2024 Keokuk County Expo Fair.
- 3. Photographs must be a minimum of 5 inches by 7 inches. Finished size (including mounting/matting) of single photographs may not exceed 11 inches by 14 inches. Square photos are allowed within the following dimensions, measured by inches: 7x7, 8x8, 9x9, 10x10, 11x11. Exception: Panoramic photos must not exceed 24 inches in length.
- 4. All photographs must be printed on photographic paper and must be mounted and/or matted. Maximum thickness of finished project must not exceed ½ inch thick.
- 5. Mounted photos can be (a) flush-mounted [no board showing] on mounting board or (b) with mount borders [window mat or flat mount directly on board]. Exhibitors may cut their own mounting boards, use ready-cut window mats, or have matting done professionally.
 - a. 4-H members are responsible for design decisions such as mounting, matting, color, and size.
 - Framed photographs (including floating frames) will not be judged.
- 6. A series is a group of photographs [3 to 5] that are related to or tell a step-by-step story. Photographs must be mounted together and numbered in story order or sequence. Finished size of individual photographs in a series must be a minimum of 5 inches by 7 inches and should not exceed 8 inches by 8 inches.
- 7. Edited photos should include a copy of the photo before edits.
- 8. Subject matter of photographs must be in good taste and be appropriate for public display in 4-H setting.
- 9. Photographs depicting unsafe practices or illegal activities will **not** be displayed.
- 10. 4-H photography exhibitors must use the most current Photo Exhibit Label to provide required information for photo exhibits.

- Please include the photo label that is on the Keokuk County Extension website at www.extension.iastate.edu/keokuk.
- 11. Exhibitors entered in 4-H Photography are not eligible to exhibit in the FFA Photography Show and vice versa.

Photography Classes

- Class 10320, Photography An exhibit, either a photo(s) or an
 educational display that shows learning about photography from
 choosing a camera to modifying your photo. Still photos only, no
 video. NO photos of railroads will be accepted. Photographs must
 have been taken since Expo Fair of 2024.
- Class 10340, Creative Photography A photographic image that
 was creatively edited or modified beyond reality in a creative,
 imaginative, and experimental way to make it more interesting and
 visually engaging. Could be a composite of multiple photographs.
 - a. Creative Photography Special Rules:
 - i. Photograph/image may be mounted/matted
 - ii. If mounted, photograph/image must be mounted on foam core no smaller than 5 inches in length or larger than 14 inches in length.
 - iii. Photograph/Image can be digitally created.
 - iv. Exhibit must have the most current Photo Exhibit Label on back with required information for photo exhibits. Exhibit write-up should include additional information about the processes and decisions used to develop the exhibit.
 - v. Subject matter must be in good taste and be appropriate for public display in a 4-H setting.
 - vi. Photographs depicting unsafe practices or illegal activities will not be displayed.
- Class 10345, Photography Idea/Educational Display An exhibit that demonstrates learning about photography that does not fit into any previous photography class. This class may include educational displays about printing, processing, editing, marketing, branding, merchandising, etc., as it relates to photography. Display board size may not exceed 48 inches by 48 inches.

 Class 10540, Digital Storytelling (Entries will be entered through Personal Development Class 10540) – An exhibit that demonstrates the application of technology to produce a creative film/movie/video. Exhibits may include a finished movie or video, creation of a detailed storyboard, editing techniques using digital video software, production techniques, or other display to share what was learned. Copyright permission must be obtained for any non-original material included as part of a film/movie/video. Finished film/movie/video must be uploaded to YouTube.

Family & Consumer Sciences Department - Child Development, Sewing,
Consumer Management, Health - Purple Tag

Clothing and Fashion Special Rules:

- Outfits or accessories which will be worn during the Awardrobe Clothing Event may <u>not</u> be entered as a 4-H lowa State Fair exhibit.
- 2. Exhibits in classes 10420 and 10422 must include information about application of design elements and art principles. Exhibits in class 10424 should include information about application of design elements and art principles if appropriate for the exhibit.

Family Consumer Sciences Classes

- 10410, Child Development An exhibit that shows learning about children. An exhibit could include careers in child development, caring for children with special needs, childcare, growth and development, or safety and health. An exhibit that includes items intended for use with children, such as babysitting kits, books, learning games, or toys, must include information about what you have learned about children while creating and using the exhibit OR what the child/children learned from their use of the item(s) in the exhibit.
- Class 10420, Clothing and Fashion: Constructed/Sewn Garments and Accessories – A constructed garment or accessory (sewn, knitted, crocheted, or other process) that shows learning about style, fashion, design, thrifty spending, wardrobe planning, types of

- fabrics, and/or clothing care. Exhibits must be intended to be worn by humans.
- Class 10422, Clothing and Fashion: Purchased Garments and Accessories – Purchased garments or accessories that show learning about style, fashion, design, thrifty spending, wardrobe planning, types of fabrics, and/or clothing care. Exhibits must be intended to be worn by humans.
- Class 10424, Clothing and Fashion: Other Ideas/Educational
 Exhibits Any other educational exhibit that shows learning about clothing and fashion including design illustrations, exploration of clothing styles, careers, clothing care, etc.
- Class 10430, Consumer Management An exhibit that shows learning through savvy budgeting, comparison shopping, money management, or consumer rights and responsibilities.
- Class 10450, Health An exhibit that shows learning through food choices, physical activity, safe activities, and skills such as first aid and CPR, careers, and healthy lifestyle choices.
- Class 10470, Sewing and Needle Arts A constructed item (sewn, knitted, crocheted, or other process) that shows learning and skill in sewing, knitting, crocheting, or other needle arts. May include the construction of household items such as pillowcases, curtains, table runners, quilts, wall hangings, etc. Exhibits in this class are not intended to be worn by humans.
- Class 10472 Sewing and Needle Arts Other Ideas/Educational Exhibits - Any other educational exhibit that shows learning about sewing and needle arts including construction techniques, use and care of fabrics and fibers, design illustrations, decorative processes, careers, etc.
- Class 10480, Other Family & Consumer Science An exhibit that demonstrates learning about a family and consumer science topic that does not fit any other Family & Consumer Science class listed.

Family & Consumer Science Department - Food & Nutrition -Hot Pink Tag

Food and Nutrition Special Rules:

- 1. Any exhibit considered to be a food safety risk or portray a food safety risk will not be accepted, judged, or displayed.
- 2. All food products/exhibits should be appropriate for human consumption.
- 3. Food product exhibits must be prepared, baked, or cooked using only food grade utensils and containers.
- 4. Products that require refrigeration will not be accepted, judged, or displayed.
- 5. Meat jerky products are prohibited.
- 6. The recipe must be included for any prepared or preserved food exhibit, including the source of the recipe.
- 7. Preserved foods must include the Preserved Food 4-H Exhibit Label.

 Only food processed after August 1, 2024, is acceptable. Current

 USDA and/or Iowa State University guidelines for home food

 preservation must be used. Processed honey must include the

 Honey Label for 4-H Exhibits.
- 8. Preserved foods exhibits **must** include two product samples. One will be opened for evaluation and discarded; the second will be placed on display and returned to the exhibitor. All perishable food products will be discarded when removed from display.
- 9. Prepared foods should be placed on a firm disposable plate or flat cardboard. Place food product exhibit in a re-closable plastic bag with entry tag fastened outside the bag. Recommended number of items to include with the exhibit:

 Cookies cupcakes hars muffins rolls etc. four (4) to six (6) items
 - Cookies, cupcakes, bars, muffins, rolls, etc. four (4) to six (6) items Cakes, loafs, pies, etc. one (1) whole product.
- 10. The use of alcoholic beverages in the preparation or production of 4-H food exhibits is NOT permitted.

Food and Nutrition Classes

- Class 10440, Food & Nutrition Prepared Product An exhibit of a prepared food product that shows skills or learning about cooking, backing, eating, and choosing healthy foods, or safety practices through the making of a prepared food product. See Food & Nutrition Special Rules above and HS 76 "Foods for Iowa 4-H Fairs Quick Reference Guide" at https://store.extension.iastate.edu/product/6434 for additional information regarding prepared food products.
- Class 10442, Food & Nutrition Preserved Product An exhibit of a preserved food product that shows skills or learning about food preservation through the making of a prepared or preserved food product. Processed honey may be exhibited in this class. See Food & Nutrition Special Rules above and HS 76 "Foods for Iowa's 4-H Fairs Quick Reference Guide" at https://store.extension.iastate.edu/product/6434 for additional information regarding preserved food products.
- Class 10445 Food & Nutrition Educational Display An educational exhibit (poster, report, display) that shows skills or learning about cooking, baking, eating, and choosing healthy foods, meal planning/preparation and service, safety practices, or food preservation. See Food & Nutrition Special Rules below and HS 76 "Foods for Iowa 4-H Fairs Quick reference Guide" at https://store.extension.iastate.edu/product/6434 for additional information regarding prepared and preserved food products. Exhibits showing learning about table settings or menu planning must include a menu.
- Class 10490, \$11 Thrifty Meal Challenge Create a balanced, nutritious meal for family of four (4) that includes a serving from each of the five food groups with a budget of \$11 (the Supplemental Nutrition Assistance Program benefit allowance as of October 2024).

\$11 Thrifty Meal Challenge Special Rules

- All entries will receive an evaluation and ribbon.
- Exhibit may be from an individual or group effort.

- The total expense on receipt(s) must not exceed \$11.
- The meal must serve four (4) people. With a serving for each person from each of the five (5) food groups: Fruit,
 Vegetable, Protein, Grain, and Dairy
 - Recommended portion sizes per person: ½ cup fruit, ½ cup vegetable, 2-3 ounces protein, 1-2 ounces grain, 1 cup equivalent dairy.
 - If there is a dairy allergy, you may substitute it with a calcium-rich item, but you will need to indicate the allergy and identify how the item substituted provides enough calcium.
- The exhibit will be a poster (maximum size 20" x 30") that includes:
 - The menu, a list of food items, and appropriate portion sizes for each food item.
 - Meal type (breakfast, lunch, or dinner).
 - Copy of grocery receipts (up to 2).
 - Photos of the experience: grocery shopping, food preparation, and prepared meal.
 - The completed Thrifty Meal Challenge Worksheet attached to the back of the poster.
 - Failure to include the above documentation or adding a folder or binder will drop the exhibit one ribbon placing.
- For more information about this special challenge, please go to https://www.extension.iastate.edu/4h/meal-challenge.

Family & Consumer Science Department - Home Improvement - Orange Tag

Home Improvement Special Rules

 Exhibits must be ready for display (artwork framed, wall hangings and pictures ready to hang, etc.) or the member must explain how a larger, heavier exhibit will be displayed. Make sure hangers are strong enough to support the item. Command Strips or other quick

- attach products are usually not adequate hangers. Items not ready for display will be dropped one ribbon placing.
- 2. Exhibit write-up/information must include source of inspiration and/or references indicating where the idea or information was obtained, giving credit to original author(s), designer(s), artist(s).

Home Improvement Classes

Class 10460, Home Improvement - An exhibit that shows learning
in planning, improving, and caring for your home living space,
including extended personal living areas immediately adjacent to
the home. Exhibits may include new or
refinished/reclaimed/restored items. Exhibits showing learning
about home design, furniture, home accessories, and fabric must
include information about how design elements and art principles
were applied.

Personal Development Department - Yellow Tag

Personal Development Special Rule

1. Exhibits entered in the Personal Development classes should include reflection by the 4-H member stating how they personally grew or benefited from the exhibit. Why was this exhibit important to them as a person?

Personal Development Classes

- Class 10510, Citizenship and Civic Engagement An exhibit that shows learning about or contributing to your community, your country, or your world.
- Class 10520, Communication An exhibit that shows learning about written, oral, and visual communication skills. Includes learning from participation in Theatre Arts projects or programs such as puppets, stage design, etc. May include original creative writing, poetry, fiction, non-fiction, etc. If finished exhibit includes audio or video, it must be uploaded to YouTube.
- Class 10540, Digital Storytelling An exhibit that demonstrates the application of technology to produce a creative film/movie/video.

Exhibits may include a finished movie or video, creation of a detailed storyboard, editing techniques using digital video software, production techniques, or other display to share what was learned. Copyright permission must be obtained for any non-original material included as part of a film/movie/video. Finished film/movie/video must be uploaded to YouTube.

- Class 10550, Leadership An exhibit that shows learning about leadership skills and influencing other in a positive way.
- Class 10560, Self-Determined An exhibit that shows learning as part of your 4-H adventure and does not fit any other class.
- Class 10530 4-H Poster Communication Exhibit Special poster exhibit to visually tell a story or idea about 4-H to the general public. Exhibitors must use one of the following themes:
 - 4-H is . . . (open to 4-H members interpretation)
 - Join 4-H
 - Beyond Ready in 4-H (2024 National 4-H Week theme)
 - Lasso Your 4-H Legacy (variation of 2025 lowa 4-H Youth Conference theme)
 - 4-H Sweet 4-H (variation of 2025 Iowa State Fair theme)

Poster Communication Special Rules

- 2. Only one (1) poster per 4-H member may be entered.
- 3. All posters must be designed on, or affixed to, standard poster board or foam core board: size minimum of 14" x 20" or maximum of 15" x 22".
- 4. Posters may be vertical or horizontal.
- 5. Posters may be any medium: watercolor, ink, crayon, acrylic, charcoal, oils, collage, digital images, etc. If digital images or a computer program is used to create the finished poster, the member needs to cite their sources on the Poster Exhibit Entry Form
- 6. Posters <u>cannot</u> be 3-dimensional. Materials used to make the poster may <u>not</u> extend more than 1/8 inch above the poster or foam core board.

- 7. Each poster **must** have the completed Poster Exhibit Entry Form attached to the back.
- 8. Posters <u>cannot</u> use copyrighted material or exact copies of other promotional designs, such as the Iowa 4-H Youth Conference theme logo.
- 9. 4-H members may include the 4-H clover in the poster.

Science, Engineering & Technology Department – Light Blue Tag

Science, Engineering, and Technology Special Rule

- Exhibitors entered in the 4-H Science, Engineering, and Technology classes are not eligible to exhibit in similar FFA Ag Mechanics classes and vice versa.
- 2. Exhibits must be ready for display (artwork framed, wall hangings and pictures ready to hang, etc.) or the member must explain how a larger, heavier exhibit will be displayed. Make sure hangers are strong enough to support the item. Command Strips or other quick attach products are usually not adequate hangers. Items not ready for display will be dropped one ribbon placing.

Science, Engineering, & Technology Classes

- Class 10610, Mechanics Any exhibit that shows skills or learning about general mechanics or engineering solutions of that involves a combination of skills.
- Class 10612, Automotive Repaired or restored vehicle.
- Class 10613, Automotive Educational Display An exhibit that shows learning about an automotive idea including automotive maintenance, auto operations, auto safety, or automotive systems.
- Class 10614, Electric Constructed or repaired article or educational display that shows skills or learning about electric wiring, appliances, lighting, electrical energy sources, safety, etc.
- Class 10615, Small Engine Repaired or restored operating engine or educational display or other type exhibit that shows skills or learning about small engines. This class includes repaired or restored lawn tractors, small motorcycles, go-karts, etc.

- Class 10616, Tractor Repaired or restored tractor. Please bring chocks for back tires of tractor.
- Class 10617, Tractor: Educational Display An exhibit that shows learning related to tractors, tractor mechanics, tractor operations, or tractor safety.
- Class 10618, Welding Constructed item or educational display that shows skills or learning about welding.
- Class 10620, Woodworking An exhibit that shows learning about wood, woodworking techniques, and safe uses of woodworking tools and machines. Exhibits may include newly constructed or refinished/reclaimed/restored wood items.
- Class 10630, Science, Engineering, and Technology An exhibit that shows learning about or helps explain how science and technology help us interact with the world. Topics include aerospace, biological and chemical sciences, computers and networking, earth and climate, geospatial mapping (GPS/GIS), or any other application of science, engineering, or technology.
- Class 10632, Aerospace Educational display or other exhibit (including flyable models) showing learning about an aerospace idea or topic.
- Class 10634, Robotics Educational display or other exhibit (including working robots) showing learning about robotics and robotic systems.

4-H Clothing Event Classes & Rules

Judging: Sunday, June 8th at 12:00 PM in the Extension Office (All participants must sign up by May 15th in FairEntry to enter) Show: Thursday, July 17th at 5:30 PM in the Extension Office Superintendent: Jody Morrison

4-H Awardrobe Clothing Event is a co-educational event that gives equal opportunity. The individual and their outfit are all a part of the clothing selection.

Division Rules

- 1. Each youth may only participate in the 4-H Awardrobe Clothing Event at the county level with one entry per class per year.
- 2. Participants must include a photo of their outfit with their write up.
- 3. Youth may exhibit a project in the Clothing Event AND/OR Static Exhibition provided a different write-up accompanies each entry.

Fashion Revue

Rules

- 1. The purpose of this class is to encourage the construction of a personal garment or outfit.
- 2. Consideration is given to fit, color, style, suitability, quality of construction, stage presentation, and required care.
- 3. Youth participants will model a garment or outfit they constructed, hand-knitted, machine-knitted, or crocheted during the current 4-H year.
- 4. A garment or outfit consists of one to three pieces such as, but not limited to, party clothes, tailored suits, vest, slacks, shirt, skirt, active sportswear, and/or coats.
- 5. Blouses, shirts, and sweaters are usually considered garments. If they are used to complete an outfit, they may be constructed or selected.
- 6. All other accessories and undergarments may be constructed or selected.
- Class 12101, Junior Fashion Revue
- Class 12102, Intermediate Fashion Revue
- Class 12103, Senior Fashion Revue

Clothing Selection

Rules:

- The purpose of this class is to select and/or purchase an outfit that represents the 4-H member's goal or intended use for the selected outfit.
- 2. Judging is based on fit, color, style, suitability, quality and construction features, stage presentation, required care, and cost comparison.

- 3. There is no consideration in the judging on the amount spent, only in the process of record keeping and reflection on the cost of the individual items as a part of the process.
- 4. Outfits may be purchased at a department store, boutique, online store, sidewalk sales, retail shops, or mall stores. Outfits may also be purchased at garage sales or other secondhand venues at any price point. Outfits may be gifts, hand-me-downs, relative or friend's modern or vintage clothing, or existing personal clothing, as long as the 4-H member selected the item as part of this specific outfit for the stated purpose.
- 5. Home-sewn clothing that was not sewn specifically for the participant are acceptable, such as purchases from a used clothing store.
- Class 12201, Junior Clothing Selection
- Class 12202, Intermediate Clothing Selection
- Class 12203, Senior Clothing Selection

\$20 Challenge

Rules

- 1. This class is designed to expand the 4-H member's shopping experience to shopping venues emphasizing recycling, reducing, and reusing. Outfits must be purchased at a garage sale, consignment store, thrift store, secondhand store, or similar place.
- 2. Online venues are allowed and must be second-hand in nature. Shipping and handling are not included in the total calculations.
- 3. Traditional shopping venues may not be used, regardless of a low regular or sale price. Hand-me-downs or clothing as gifts do not qualify for this class.
- 4. Twenty dollars is the purchase price limit including tax. However, some secondhand stores and venues do not typically charge sales tax.
- 5. Receipt(s) for every item included as a part of the calculated total must be submitted with the entry. A garage sale receipt can be a

piece of paper with the name of the location such as "Jane Doe garage sale", date, amount paid, and signature of person selling at the garage sale. If the outfit was free at a garage sale, "free" can be listed on the report form and on the receipt. Failure to provide receipts will be reflected in the evaluation.

- 6. An outfit consists of major clothing pieces such as a shirt, sweater, jacket, and pants and/or dress. Shoes, undergarments, and accessories are not included in the \$20 purchase price limit.
- 7. Alterations are permitted to achieve a desired look or fit.
- 8. There are no additional considerations for an outfit that totals less than \$20.
- 9. The outfit pieces should be purchased to meet the 4-H member's goal or intended use for the purchased outfit, and the 4-H member should have had an experience in choosing shopping alternatives, evaluating fit, quality and construction features, price, and cost comparison.
- Class 12301, Junior \$20 Challenge
- Class 12302, Intermediate \$20 Challenge
- Class 12303, Senior \$20 Challenge

Innovative Design

- 1. The purpose of this class is to encourage creativity and out-of-the-box thinking when creating an outfit.
- 2. These designs can be theatrical costumes, cosplay, wearable technology, sustainable/upcycled fashion, accessible fashion, and/or outfits that use unconventional materials.
- 3. The outfit must be showcased as a worn garment modeled by the exhibitor or by the individual that it was designed for.
- 4. Exhibitors may make their garment entirely, or permanently alter the silhouette of pre-existing materials through some method of permanent alteration or addition.
- 5. Consideration is given to originality and innovation.
- Class 12401, Junior Innovative Design

- Class 12402, Intermediate Innovative Design
- Class 12403, Senior Innovative Design

4-H Communication Classes & Rules

Judging: Monday, July 14th beginning at 2:30 PM, unless static judging is running behind.

Superintendent: Jennifer McBeth Clarahan

Rules

- 4-H members who have completed 5th grade through 12th grade (or that equivalent) in 2025 are eligible to participate at the Iowa State Fair. Exception: Share-The-Fun and Extemporaneous Speaking - See class rules for age guidelines.
- Educational Presentations and Working Exhibits may be given by one or more 4-H members. Teams consisting of youth of mixed grades will be subject to the time limits based on the grade of the member in the highest grade level (i.e., a team with a 5th grader and an 8th grader will use the times for the intermediate/senior class).
- 3. Topics selected by the 4-H member(s) should be an outgrowth of their 4-H experience(s) or learning in their project areas. Topics should be appropriate for presentation to a general audience.
- 4. Educational Presentation and Working Exhibit participants will be involved in a "peer evaluation program".
- 5. Dress/attire should be appropriate to the presentation topic. If distinctive clothing is not needed to aid the presentation, clothing showing that the individual is a 4-H member is encouraged. (Ex: 4-H t-shirt and jeans)
- 6. 4-H members must use sanitary and safe procedures and methods at all times. Educational Presentations and Working Exhibits involving food must follow established food safety guidelines. This is tremendously important if samples are available to the viewing public. Appropriate storage of the food items and the sanitary handling of the food must be demonstrated by the 4-H members. Plastic gloves and hairnets are just a couple of items that should be considered and used as appropriate.

- 7. If live animals will be used as part of a Communication Event, the exhibitor must comply with the 2025 Health Requirements for the Exhibition of Livestock, Poultry and Birds at State Fair, District Shows and Exhibitions. This can be found at https://iowaagriculture.gov/animal-industry-bureau/animal-admission-health-requirements. Animals that do not comply will not be allowed. Please notify the extension office if an animal will be used in a Communication Event.
- 8. All participants are expected to comply with all copyright/trademark regulations. Copyrighted material may not be distributed without permission.
- 9. *NEW STATE FAIR RULE* Stickers and self-adhesive products are not allowed. Stickers and self-adhesive products may not be used in any Communication Event for any reason.

Educational Presentations

The purpose of an Educational Presentation is to provide an opportunity for 4-H'ers to demonstrate communication skills by presenting knowledge, information, or a process to an audience in order to gain a desired response.

Educational Presentation Rules

- Time limit: Junior Presentations (4th-6th grade) must not exceed 15 minutes. Intermediate/Senior Presentations (7th 12th grade) must not exceed 20 minutes. Presenters will be verbally told to "STOP" when they exceed the time limit.
- 2. Participants must turn in a completed Educational Presentation Report form during event check-in.
- 3. 4-H members may participate in <u>one</u> Educational Presentation per year at the Iowa State Fair.
- 4. Presentation content must be the original work of the presenter(s). Extensive paraphrasing from other sources is prohibited. Use of brief quotations or excerpts of from other work(s) is permitted provided the source is identified.
- 5. A judge's critique/conference with each participant will be included.

Class 11100, Educational Presentations

Working Exhibit

Provide an opportunity for 4-H members to communicate, interact with, and teach an audience in an informal and experiential way.

Working Exhibit Rules

- 1. Time limit: All participants/teams will be scheduled for a 30-minute period.
- 2. Participants must turn in a completed Working Exhibit Report form during event check-in.
- 3. 4-H members may participate in <u>one</u> Working Exhibit per year at the lowa State Fair.
- 4. A judge's critique/conference with each participant will be included.

· Class 11200, Working Exhibit

Share-The-Fun

The purpose of Share-The-Fun is to provide an opportunity for 4-H'ers to share their skills and talents before an audience purely for the sake of enjoyment.

Share-The-Fun Rules

- Eligibility: 4-H members who have completed 5th grade through 12th grade (or that equivalent) in 2025. <u>Exception</u>: If the Share-The-Fun act involves a <u>whole</u> club, the following criteria must be applied to determine if the club can be entered in the Share-The-Fun Program at the Iowa State Fair:
 - a. At least 80 percent of the performing group must have completed 5th through 12th grade in 2025.
 - b. Clover Kids are not eligible to participate at the Iowa State Fair.
- 2. Share-The-Fun performances must not exceed six (6) minutes in length.

- 3. Skits, songs, stunts, short one-act plays, dance, and other entertainment are acceptable. All performances must be appropriate for presentation to a general audience.
- 4. All acts must turn in a completed 4-H Share-The-Fun Report form at event check-in to confirm stage setup, cue music, etc.

• Class 11300, Share-The-Fun

Extemporaneous Speaking

Encourage the development of communication skills by providing an opportunity to think, organize thoughts, prepare a speech, and respond to questions when given a limited amount of preparation time.

Extemporaneous Speaking Rules

- 1. Participants must be senior 4-H members completed 9th through 12th grade (or that equivalent) in 2025.
- 2. Each county may enter a maximum of two (2) entries; individuals may participate once per year at the Iowa State Fair.
- 3. Program format:
 - a. Thirty minutes before the speech, each participant will draw three of the available topics, selecting one to speak on. The selected topic will not be available to the other participants in the speaker's assigned room. The general nature of the topics will relate to 4-H. The other two topics drawn but not chosen will be returned to the available topics for the other participants.
 - b. A preparation room is to be used with one participant per speaking site admitted initially and one additional participant per speaking site admitted each 15 minutes as the program progresses. A participant may not leave the preparation room until it is time to speak, nor may a participant receive help from a parent, leader, other adult, or any other youth. A program official will assist participants with the time requirements.
 - c. All reference material will be screened by a program official on the following basis:

- Participant may bring their own books, magazines, or newspaper clippings for reference during the thirty minutes of preparation.
- Reference material must be printed material such as books or magazines (cannot be notes, outlines, or speeches prepared by the participant or by another person for use in this program).
- Some relevant reference material will be available in the preparation room. This material will consist of historical material related to the 4-H program.
- d. Each speech shall be the result of the 4-H members own efforts using approved reference material that a participant may bring to the preparation room. No other assistance may be provided. Plain note cards will be provided for each participant in the preparation room. If notes are used, the note cards provided must be used in delivering the speech.
- e. Only notes made during the preparation period may be used.
- f. Each speech shall be not less than four but no more than six minutes with five minutes additional time allowed for related questions, which shall be asked by the judge. The participant will be shown timecards in an ascending order (1, 2, 3, 4, 5) by the timekeeper. "Stop" will be said at six minutes.
- g. The program timekeeper will introduce each participant by name, the county they represent, and read the selected question.
- h. Participants are not permitted to use any props, gadgets, posters, or audiovisuals of any sort. A podium will not be available.
- 4. Speeches will be evaluated using the following criteria:
 - a. Content related to topic
 - b. Knowledge of the subject
 - c. Organization of material
 - d. Power of expression
 - e. Voice
 - f. Stage presence
 - g. General effect

- h. Response to questions
- 5. A judge's critique/conference with each participant will be included.

• Class 11400, Extemporaneous Speaking Program

Communications at Iowa State Fair

Participants selected will represent Keokuk County at the Iowa State Fair on Sunday, 08/10/25, Monday, 08/11/25, Friday, 08/15/25, and Saturday, 08/16/25.

Keokuk County may enter:

6 – Educational Presentations 4 – Working Exhibits 3 – Share

the Fun

2 – Extemporaneous Speaking 2 – Communications Posters

Static, Communication, and Clothing Event Awards

Overall Best Exhibit Building Project or Display – T.I.P. Rural Electric Cooperative

Best ANR/SET Project or Display - Brothers Market

Overall Horticulture Exhibit – K & M Collins

Overall Photography - Nathan & Sharon Fritchen Family

Top Food & Nutrition - K & M Collins

Top Needlepoint/Quilting - K & M Collins

Top Home Improvement – The Feathered Farmhouse

Fashion Revue -

Clothing Selection – Cassie O'Rourke – Grimm Company Real Estate \$20 Challenge - Barn Wired

Senior State Fair Selection - Fashion Revue - The Feathered Farmhouse

Senior State Fair Selection - Clothing Selection - The Feathered

Farmhouse

Senior State Fair Selection - \$20 Challenge – Jim & Mary K. Krier Overall Communications- The Feathered Farmhouse

Livestock Eligibility & General Rules

1. 2025 Keokuk County Expo Fair will be Ractopamine fed-free for ALL species. Products are Paylean, Actogain, Optaflexx, Engain,

and Topmax.

- 2. Exhibits are limited to active Keokuk County 4-H Club members or active FFA members enrolled in a school district that includes a township within Keokuk County.
- 3. All members must meet the eligibility requirements: 4th grade through 12th grade (or equivalent) to show at Expo Fair. 4-Hers are to be in 5th grade through 12th grade to be eligible to show at State Fair. Members must attend a minimum of <u>6 events</u> of club meetings/4-H events in the 4-H year (September 1st July 1st) to be eligible to show.
- 4. All projects must be under the daily care and supervision of the exhibitor. All projects must be identified on 4-HOnline, especially birthdates, by May 15th to be eligible to show at Expo Fair and Iowa State Fair. It is the 4-Her's responsibility to make sure ALL livestock info is completed and correct in 4-HOnline. FFA members are to have livestock identified on the species-specific (106) paperwork and turned in no later than May 15th. It is the FFA member's responsibility to pick it up at the Extension Office and return them.
- 5. All livestock housed at the fair must remain penned until release time. Any livestock that leaves the fairgrounds before Sunday's release without permission will be penalized by having awards removed along with the possibility of having showing privileges and awards for the current year and showing privileges for next year revoked. This includes 4-H, FFA, and Clover Kids.
- 6. All livestock must comply with state health regulations on livestock health requirements.
- 7. All species will be vet checked during their check-in time.
- 8. All livestock exhibitors, both 4-H and FFA must be currently certified with YQCA standards. A copy of your YQCA certificate is due to the Extension Office by June 1st.
- 9. An Animal Care & Disclosure Statement (drug affidavit) is required for all beef, meat goat, sheep, horse, and swine exhibitors. This must be turned in by weigh-in on Wednesday, July 16th.
- 10. Swine exhibitors need to check the Exceptions on Pseudo in the Health Requirement section.
- 11. Registration papers will be checked, and animals will be placed in

the correct class for all livestock. Purebred beef, swine, sheep, and goat need to have registration papers turned into the Extension Office by July 1st. Beef registration papers must follow the IJBBA breed specific rules regarding if the papers are in the exhibitor's name or a family farm name. Rules are located at https://ijbba.com/breed-rules/. Swine, sheep, and goat registration papers need to be in the exhibitor's name or reflect a logical family relationship, as outlined in the 4-H 202.

- 12. Premiums will be paid based on ribbons awarded, including showmanship. Blue, Red or White ribbon will receive the following premium: *Purple & Blue \$3; Red \$2; White \$1.*
- 13. All livestock must be owned or leased by exhibitor. Must be in exhibitor's name to show or show a logical family relationship (except beef. Please follow the IJBBA breed rules at https://ijbba.com/breed-rules/).
- 14. Any artificial means of removing or remedying physical defects of conformation in animals exhibited will be considered as fraud and deception. No unnatural means of providing an animal feed, water, or other fluid (i.e. stomach pump etc.) will be allowed. All animals giving evidence of such treatment will be barred from exhibition.
- 15. All cattle except feeder pens, cow/calf pairs, and bucket bottle calves must be stalled at halter.
- 16. All Exhibitors are responsible for the health and wellbeing of their own Livestock. The Keokuk County Exposition, Keokuk County Extension, and Iowa State University Extension & Outreach WILL NOT BE LIABLE FOR ANY LIVESTOCK PROJECTS.
- 17. All entries must be made in 4-HOnline by May 15th and FairEntry by July 1st.
- 18. Any lost ear tags need to be replaced immediately and before Expo Fair weigh-in. Contact the Extension Office for a replacement tag. A photo of the animal missing the ear tag and another photo with the new tag is required to be submitted to the Extension Office before fair. *NEW THIS YEAR* first tag is free; replacement tags will cost a fee depending on the species.
 - *NEW THIS YEAR* ALL bovine (cattle) animals must have an 840 or 4-H tag to be on the Expo fairgrounds, INCLUDING 4-H and Clover Kids bucket bottle calves, calves from cow/calf pairs,

- prospect calves, market and breeding beef, etc.
- 19. Every Keokuk County 4-H and FFA member has to pay an exhibitor fee (excludes communication, clothing, and static) to show at the Keokuk County Expo Fair. The exhibitor fee is \$15 per 4-H/FFA member and are due to the Extension Office by July 1st. Fees received after July 1st will be charged a late fee of \$10, meaning they will owe \$25 total.
- 20. All livestock trailers must be parked in designated trailer parking spots. Designated spots are determined by Expo Fairboard and will be marked.

Showing Rules

- 1. All classes will be placed on the group basis of purple, blue, red, and white as deserving.
- 2. All exhibitors are required to groom and show their own animals except when more than one animal is shown in the same class or prior arrangements have been made with the head superintendent.
- 3. If someone other than the exhibitor is fitting the animal, the 4-Her must be present and involved to observe and learn. Fitting should be done inside the fairgrounds fence.
- 4. No false hair or fur shall be added to any animal on exhibit except for tail extensions in horses.
- 5. Any exhibitors showing an animal for another exhibitor with two animals in the same class must be a current Keokuk County 4-H/FFA exhibitor registered within that animal department.
- 6. Livestock exhibited in any of the breeding classes are not eligible for the market classes or carcass contests.
- 7. It is <u>REQUIRED</u> that all exhibitors (except Horse exhibitors) wear the Keokuk County 4-H t-shirt except for FFA members wearing their current exhibitor shirt. Exhibitor numbers must be worn at all times while in the showring. Horse exhibitors must wear blue jeans and a solid white or colored, button or snap front, or zippered, long-sleeved, collared shirt. A 4-H or FFA armband or chevron is mandatory. Hard soled boots/shoes are required.
- 8. All protests must be presented to the superintendent in writing within 18 hours after the cause of the protest. Final decisions will

- be made by the Extension Council. No verbal protest will be allowed and may result in removal or disqualification from show.
- 9. No livestock, including clover kids' livestock, are allowed to leave before swine are released on Sunday, unless permission has been granted from a barn superintendent or veterinarian explaining the reasoning.
- 10. All classes will be divided by the Superintendents by the animals age, sex, number, and other relevant criteria.
- 11. If deemed unfit to remain at the fair and show by vet, you will be asked to take your animal home and sanitize your pen.

IDALS Animal Exhibition Requirements

2025 HEALTH REQUIREMENTS FOR EXHIBITION OF LIVESTOCK, POULTRY AND BIRDS AT COUNTY 4-H/FFA EXHIBITION

- 1. Any evidence of warts, ringworm, foot rot, pink eye, draining abscesses, or any other contagious or infectious condition will eliminate the animal from the show.
- 2. No individual Certificate of Veterinary Inspection will be required on animals or poultry exhibited at a County 4-H/FFA Fair, but the animals must be inspected when unloaded or shortly thereafter by an accredited veterinarian. Swine are required to be inspected either before being unloaded or before leaving a designated isolation and inspection area (prior to mixing with any pigs). All animals moving from out of state into an Iowa county 4-H/FFA Fair must meet Iowa Animal and Livestock Importation requirements. Each show must have an official veterinarian.
- 3. Quarantined animals or animals from quarantined herds cannot be exhibited.
- Official identification listed on a Certificate of Veterinary Inspection required for all cattle and bison of any age coming in from out of state used for rodeos, recreational events, shows and exhibitions.

SWINE

- 1. All swine must originate from a herd or area not under quarantine and must be individually identified. All swine are required to have individual official identification. All 4-H and FFA tags bearing the US shield are official identification tags.
- 2. Swine originating outside of Iowa. All exhibitors must present a

test record and Certificate of Veterinary Inspection that indicate each swine has had a negative test for pseudorabies within 30 days prior to the show (individual show regulations may have more restrictive time restrictions), regardless of the status of the herd, and show individual official identification on test report. Electronic identification will not be considered official identification for exhibition purposes.

- 3. **Swine exhibition requirements.** "Swine Exhibition" means an exhibit, demonstration, show, or competition involving an event on the state fairgrounds, a county fair, or other exhibition event. The sponsor of the exhibition must retain an lowa licensed veterinarian to supervise the health of the swine at the exhibition location. The sponsor must electronically file the approved registration form and obtain approval from the state veterinarian at least 30 days before the event. The registration form includes the name of the exhibition and the address and telephone number of its location; the name, address, and telephone number of the veterinarian; and the date of the planned exhibition. Sales of swine will not be allowed unless the event has been registered and received approval from the state veterinarian 30 days prior to the event.
- 4. Swine exhibition report required. The sponsor of the swine exhibition shall electronically submit to the department the approved report form within five business days after the conclusion of the exhibition. The form includes the name of the exhibition and the address and telephone number of its location; the name, address, and telephone number of the veterinarian; the date that the exhibition occurred; the name, address, and telephone number of the owner of the swine; and the address and telephone number of the premises from which the swine was moved after the exhibition if such premises is a different premises.

SHEEP AND GOATS

1. All sexually intact sheep must have an individual Scrapie Flock of Origin identification tag (Ex: IA1234-5678) or another official Scrapie tag. All sexually intact goats must be identified with an individual Scrapie Flock of Origin identification tag (Ex: IA1234-5678), another official Scrapie tag, or by an official tattoo

registered with USDA (to register, call 1-866-USDA-TAG; 1-866-873-2824). All sheep and goats must have a Scrapie tag to show at the Keokuk County Expo Fair.

POULTRY AND BIRDS

- All poultry exhibited must come from U.S. Pullorum-Typhoid clean or equivalent flocks or have had a negative Pullorum-Typhoid test within 90 days of public exhibition and the test must have been performed by an authorized tester. (SEE GENERAL SECTION 1.B).
 Please note: Poultry purchased from a hatchery and raised for exhibition are not exempt from Pullorum-Typhoid testing requirements.
- 2. However, "Market Classes" of poultry consigned to a slaughter establishment are exempt from the Salmonella testing requirements. "Market Classes" of poultry must be separated from all other poultry by ten or more feet and/or an eight-foot-high solid partition.

DOGS AND CATS

1. All dogs and cats exhibited must have a current rabies vaccination certificate.

THE DECISION OF THE OFFICIAL SHOW VETERINARIAN WILL BE FINAL.

Dog Obedience Department

Show: Wednesday, July 16th at 1:00 PM in the show ring

Dog Superintendent: Colleen Donald

Dog Obedience Training: May 6th, May 14th, May 20th, May 28th, June 3rd, June 11th, June 17th, June 25th at 6:00PM, with an optional practice show on TBD.

Rules

1. All dogs must be identified in 4HOnline by May 15th, and classes selected in FairEntry by July 1st.

Division Rules

1. Exhibitor shall not strike or use harsh means of disciplining dogs.

- 2. All dogs must be on a leash at all times unless instructed otherwise.
- 3. Dogs not shown in an obedience class will not be eligible to show in a handling class.
- 4. One entry per exhibitor in the handling class.
- 5. All exhibitors must have a training (choke) chain and a 6-foot leash.
- 6. Members must attend at least 4 training sessions before they are eligible to show at Expo.
- 7. Dogs should be at least six months old before starting training class.
- 8. Dogs must be up to date on all vaccinations before starting training classes.
 - a) A copy of a current rabies certificate must be presented to the Extension Office before the first training.
- Each participant must keep his or her dog under control in and out of the show ring. Animals out of control will be excused from the show.

Dog Agility Rules

- 1. You will have two chances to attempt an obstacle and then will move on to the next obstacle.
- 2. Classes will be judged on fastest time.
- 3. A fault is when a dog doesn't complete an obstacle, doesn't touch the beginning and end of an obstacle, knocks over a bar on the jump, goes the wrong way through the weaves poles/misses a pole or going off course and not going in order.
- 4. A 5 second penalty will be added for each fault.
- 5. Exhibitors may run through a second time with their dog with the best time counting.

Dog Agility Classes

20.01 1st Year Dog Agility (first year dogs)

20.02 2nd & 3rd Year Dog Agility (2nd & 3rd year dogs)

20.03 4th Year & Beyond Dog Agility (4th year & beyond dogs)

Dog Obedience Rules

 Exhibitor and dog experience determine class level. Experience includes county fairs and/or State Fair experience combined. Years completed include the current year and all previous years a dog was shown. A qualifying score is achieved when an exhibitor earns 170 points (out of 200 points) or more and achieves 50% of the points or better for each exercise in his/her class. When an exhibitor achieves this standard he/she must advance to the next class with the exception of Preferred Novice B, Graduate Novice B and Open. However, an exhibitor may advance to the next level without a qualifying score (see class description). An exhibitor who does not achieve a qualifying score may remain in the same class for the following year; the only exception to this is for Beginners Novice A exhibitors who must advance to Beginners Novice B the next year. Qualifying Scores

- a. If a dog/exhibitor achieves a qualifying score in a class at the previous year's Expo Fair, they must move up to the next class.
- b. Qualifying score = 170 points or above
- c. Note: The # of years of experience for either exhibitor or dog includes participation at a county fair and/or State Fair dog show and includes the current 4-H year.

Dog Obedience Classes

18.01 Intro Class

- •Heel & Figure 8 On leash
- Sit for examination On leash
- •Recall (no finish) On leash
- •Long sit (1 min) Handler at end of the leash
- •Long down (1 min) Handler at the end of the leash

Intro class is for First year exhibitor with First year dog only

18.02 Beginners Novice A 18.03 Beginners Novice B

- •Heel On leash
- •Figure 8 On leash
- •Sit for Examination On leash
- •Sit/stay Handler walks ring Drop leash
- •Recall (No finish) Off leash
- •Down/stay Handler walks ring- Drop leash

Beginners Novice A: is only for dogs and handler teams in their 2nd year of training. Exhibitor/Dog team may only enter this class 1 year.

Beginners Novice B: is for dog/handler teams, where either the dog has had previous training, but this is the first year for the exhibitor, or for an exhibitor with experience, but this is the first year for the dog. This class is also open to exhibitor/dog teams in their 3rd year of training that did not receive a qualifying score in Beginners Novice A last year. It is also up to the superintendent's discretion to keep a dog and exhibitor in this class.

18.04 Preferred Novice

- •Heel & Figure 8 On leash
- Heel Free Off leash
- Stay Down Handler walks ring
- •Stand for Examination On leash
- Recall with finish Off leash
- •Sit Stay Off leash, retrieve leash

Preferred Novice class - A handler/Dog team may enter this class once receiving a qualifying score in Beginners Novice A or B and may stay in this class until they receive a qualifying score or under superintendent's discretion.

18.05 Novice

- •Heel & Figure Eight On leash
- •Heel Free Off leash
- •Sit Stay Off leash, retrieve leash
- •Stand for Examination Off leash
- •Recall with Finish Off leash
- •Sit & Down Stay 1 minute each as a group

Novice - A handler/Dog team may enter this class once receiving a qualifying score in Preferred Novice and may stay in this class until they receive a qualifying score or under superintendent's discretion.

18.06 Graduate Novice

- •Heel Free and Figure Eight Off leash
- •Recall over Broad Jump Off leash
- •Dumbbell Recall over High Jump Off leash
- •Sit & Down Stay 1 minute each as a group
- •Drop on Recall Off leash
- •Dumbbell Recall Off leash
- Stand Stay Off leash, retrieve leash

Graduate Novice – For dogs attempting the dumbbell work and have not received a qualifying score.

Dog Handling (Showmanship) Rules

- 1. Class determination is based on the grade of the handler. Winners of showmanship will be moved up.
- 2. Handling classes will be judged on the following:
 - •Exhibitor (appearance, attitude) •Dog Grooming and condition
 - •Handling •Questions

Dog Showmanship Classes

- 19.01 Showmanship Junior (4th-6th grade)
- 19.02 Showmanship Intermediate (7th-8th grade)
- 19.03 Showmanship Senior (9th-12th grade)

Dog Awards

Champion Intro Obedience –
Champion Beginners Novice A - Dr. Rhonda & Larry Wehr
Champion Beginners Novice B – Valerie Sieren & Family
Champion Preferred Novice - The Feathered Farmhouse

Champion Novice - Cassie O'Rourke - Grimm Company Real Estate

Champion Graduate Novice - Nathan & Sharon Fritchen Family
Overall Grand Champion Obedience - South Ottumwa Savings Bank
Junior Showmanship — Jim & Mary K. Krier
Intermediate Dog Showmanship — In memory of Joseph Holub
Senior Showmanship - Cassie O'Rourke - Grimm Company Real Estate
Champion 1st Year Dog Agility — Bayer Crop Science — Williamsburg
Champion 2nd & 3rd Year Dog Agility - Bayer Crop Science — Williamsburg
Champion 4th Year & Beyond Dog Agility - Bayer Crop Science —
Williamsburg

Overall Grand Champion Dog Agility - Bayer Crop Science - Williamsburg

Pet Department

Show: Tuesday, July 15th at 11:00 AM in the Commercial Building **Superintendent:** Dr. Rhonda Wehr

Rules

- 1. All animals must be identified in 4HOnline by May 15th, and classes selected in FairEntry by July 1st.
- 2. No dogs are allowed to be shown in the Pet Department. See Dog Department if you want to show a dog.
- 3. Exhibitors will bring pets to Expo on the day of the show & will be released after show.
- 4. Pets must be a project of the 4-H or FFA member.
- 5. Cats must present a current rabies certificate and distemper vaccination to the Extension Office by July 1st.
- 6. Cats showing signs of parasites or disease will be excused.
- 7. The decision of the veterinarian will be final.
- 8. Record books will be required at time of show.
- 9. Entries cannot show in any other show at Expo.

Pet Classes

- 15.01 Junior Pet (4th 6th grade completed)
- 16.01 Intermediate Pet (7th 8th grade completed)
- 17.01 Senior Pet (9th 12th grade completed)

Pet Awards

Champion Junior Pet – Dr. Rhonda & Larry Wehr Champion Intermediate Pet – Dr. Rhonda & Larry Wehr Champion Senior Pet – Dr. Rhonda & Larry Wehr

Rabbit Department

Show: Wednesday, July 16th at 5:00 PM

Check-in: Tuesday, July 15th at 6:00 PM or Wednesday, July 16th at

11:00 AM.

Superintendent: Crystal Stoner

<u>Rules</u>

- 1. All rabbits must be identified in 4HOnline by May 15th, and classes selected in FairEntry by July 1st.
- 2. Each Exhibitor is limited to 4 animals in the Rabbit Division.
- 3. All rabbits coming to fair must be tattooed in the left ear.
- 4. Breeding Rabbits—If you show your rabbit in a breeding class, you cannot show it in any market class.

- 5. Fur Class— Each Exhibitor may pick one rabbit to exhibit.
- 6. Rabbits will be judged following the current American Rabbit Breeders' Association (ARBA) standards and rules.
- 7. Bucks & does will be classified according to age.

Rabbit Classes

- 21.01 Breeding Junior Doe (0-6 months)
- 21.02 Breeding Junior Buck (0-6 months)
- 21.03 Breeding Intermediate Doe (6-9 months)
- 21.04 Breeding Intermediate Buck (6-9 months)
- 21.05 Breeding Senior Doe (9 months & older)
- 21.06 Breeding Senior Buck (9 months & older)
- 22.01 Market Rabbits Individual Market
- 22.02 Market Rabbits Market Pen of Three
- 23.01 Fur
- 24.01 Showmanship Junior (4th 6th grade completed)
- 24.02 Showmanship Intermediate (7th 8th grade completed)
- 24.03 Showmanship Senior (9th 12th grade completed)

Rabbit Awards

Best of Show -

Reserve Best of Show – T.I.P. Rural Electric Cooperative

Champion Fur – K & M Collins

Junior Showmanship – Jim & Mary K. Krier

Intermediate Showmanship - Bayer Crop Science - Williamsburg

Senior Showmanship – T.I.P. Rural Electric Cooperative

Poultry Department

Show: Wednesday, July 16th following the rabbit show at 5:00 PM

Check-in: Tuesday, July 15th at 6:00 PM.

Superintendent: Sharon Fritchen **General Poultry Division Rules**

- 1. All poultry must be identified in 4HOnline by May 15th, and classes selected in FairEntry by July 1st.
- 2. Each animal/exhibit can be entered in only one class and may consist of one to two birds except for the pens of three.
- 3. Exhibitors are limited to a total of seven entries, with an entry

- being a pair single bird, or pen of three.
- 4. Exhibitor is limited to two entries per class.
- 5. All poultry exhibited must come from a U.S. Pullorum-Typhoid clean or equivalent flock or have had a negative Pullorum-typhoid test within 90 days of public exhibition and the test must be performed by an authorized tester.
- 6. Pairs will be judged as a pen and will be one entry CANNOT BE SHOWN AS INDIVIDUAL.
- 7. All poultry will be shown in the show ring; pens of three will be shown in their cages in the show ring

TERMS: (all ages by the time of County Expo Fair)
Cockerel - a male chicken less than one year of age
Cock - a male chicken greater than one year of age
Pullet - a female chicken less than one year of age
Hen - a female chicken greater than one year of age

Meat Production Class Rules

NEW Special Edition Broilers

- 1. Broilers will be sold and provided to any 4-H & FFA members wishing to have entries in this class. Registration to purchase these birds will be open from April 1 to May 1. Birds will be ordered at the end of May. The price for the birds will be available at the time of delivery ranging from \$2-\$4 a bird.
 - Birds will come as day old cockerels.
 - One lot of 12 chicks per member and/or family.
 - Birds will be wing banded for ID purposes. Due to the date of delivery, these are the ONLY poultry that do not need to be entered into 4-HOnline. They WILL, however, need to be entered into FairEntry by July 1st and identified using their wing bands.
 - Anticipated date of delivery is May 28 and must be picked up on the day of arrival

4-H & FFA members will select 3 broilers to bring to fair.
Broilers will be weighed on Tuesday, July 15 starting at 6 PM.
One animal from the pen of 3 broilers may show in an individual market class and must be designated in FairEntry by July 1st.

Broilers

- 1. 4-H & FFA members may also choose to bring their own broilers that were not purchased through the Keokuk County Extension Office and show them as a pen of three.
- 2. 4-H & FFA members will select 3 broilers to bring to fair. Broilers will be weighed on Tuesday, July 15 starting at 6 PM.
- Only one animal from the pen of 3 broilers may show in an individual market class and must be designated in FairEntry by July 1st.

Meat Production Judging Criteria

- a. Uniformity: birds should be of uniform weight, shape, and type.
- b. Fleshing: birds should be well-fleshed on breast, thighs, legs, and back.
- c. General appearance: birds should be clean.
- d. Serious defects: unable to stand and move normally, blind, crooked breastbone, breast blisters, skin cuts, bruised flesh or other injuries, absence of fleshing and finish (fat), objectionable dirt, staining and filth.

Meat Production Classes

- 25.01 Pen of 3 Broilers
- 25.02 Individual Broiler

Egg Production Rules

Birds will be shown as a pen of two females of the same breed, standard bred or commercial. One egg layer class entry consists of one pen of two birds. Birds will be judged on health, vigor, uniformity in type, weight, and production characteristics.

Only one animal from the pen of 2 egg layers may show in an individual egg production class and must be designated in FairEntry by July 1st.

Egg Production Classes

- 26.01 Pen of 2 White Egg Layer
- 26.02 Pen of 2 Brown Egg Layer
- 26.03 Individual White Egg Layer
- 26.04 Individual Brown Egg Layer

Standard Breed Birds

- All standard breed birds will be judged according to the most current edition of the American Standard of Perfection (SOP) of the American Poultry Association or the American Bantam Association. General health and care will be taken into strong consideration. No crossbred entries will be allowed in the breed classes.
- 2. Birds will be shown based on sex and age, depending on the number entries. If not, they will be shown together in a single class.

<u>Large Fowl Poultry (American, Asiatic, Continental, English, Mediterranean, All Other Standard Breeds) Classes</u>

- 27.01 Large Fowl Cockerel
- 27.02 Large Fowl Cock
- 27.03 Large Fowl Pullet
- 27.04 Large Fowl Hen
- 27.05 Pair of Large Fowl Poultry

<u>Bantam Breeding Poultry (Bantam Game, Bantam Single Comb Clean</u> <u>Legged, Bantam Rosecomb, Any Other Clean Legged Bantam, Bantam</u> <u>Feather Legged) Classes</u>

- 28.01 Bantam Breeding Cockerel
- 28.02 Bantam Breeding Cock
- 28.03 Bantam Breeding Pullet
- 28.04 Bantam Breeding Hen
- 28.05 Pair of Bantam Breeding Poultry

Other Poultry Classes

- 29.01 Individual Duck
- 29.02 Individual Goose
- 29.03 Individual Turkey
- 29.04 Individual Other Poultry (pigeon, peacock, guinea, pheasant, etc.)
- 29.05 Pair of Other Poultry (duck, goose, turkey, pigeon, etc.)

Showmanship Classes

- 30.01 Showmanship Junior (4th 6th grade completed)
- 30.02 Showmanship Intermediate 7th 8th grade completed)
- 30.03 Showmanship Senior (9th 12th grade completed)

Poultry Awards

Best of Show Poultry - Bayer Crop Science - Williamsburg Reserve Best of Show Poultry - Bayer Crop Science - Williamsburg Senior Showmanship - Nathan & Sharon Fritchen Family Intermediate Showmanship – The Feathered Farmhouse Junior Showmanship - Nathan & Sharon Fritchen Family Champion Large Fowl/Fowls - Valerie Sieren & Family Reserve Champion Large Fowl/Fowls

Champion Bantam/Bantams - Valerie Sieren & Family

Reserve Champion Bantam/Bantams

Champion Other Poultry – The Feathered Farmhouse

Reserve Champion Other Poultry

Champion Broiler/Broilers - Cassie O'Rourke - Grimm Company Real Estate

Reserve Champion Broiler/Broilers

Champion Egg Production - Valerie Sieren & Family

Reserve Champion Egg Production - The Feathered Farmhouse

Horse & Pony Department

Show: Tuesday, July 15th at 9:00 AM

Superintendents: Taylor Zehr, Leann Voyles, Emma Bair

Horse/Pony Practices: May 7th, June 4th, and June 22nd starting at 6 pm. Additional practices to be scheduled and announced at a later date.

General Horse/Pony Division Rules

- 1. All horse & ponies must be identified in 4HOnline by May 15th, and classes selected in FairEntry by July 1st.
- 2. All exhibitors must have pictures of their animals in 4-HOnline by May 15th to complete the enrollment process.
- 3. Exhibitors will be allowed to enter and show up to four animals.
- 4. Junior Exhibitors are grades 4-6, Intermediate Exhibitors are grades 7-8, Senior Exhibitors are grades 9-12.
- 5. Classes will be split or combined by superintendents' discretion.
- 6. ASTM/SEI approved helmets are required for all riding classes and while mounted at any time.
- Exhibitors must wear blue jeans and a solid white or colored, button or snap front, or zippered, long-sleeved, collared shirt. A 4-H or FFA armband or chevron is mandatory. Hard soled boots/shoes are required.
- 8. Contestants shall act as ladies or gentlemen at all times. Unnecessary roughness or discourtesy will dismiss the exhibitor or rider from further competition for the entire show. Good sportsmanship shall prevail. NO abuse or schooling of horses will be tolerated. Each rider or exhibitor must keep their horse under control or be excused from the ring.
- Exhibitors are to be at the gate before the classes start. 2 warning calls will be given. Once the final warning call is given, the gates will be closed, and exhibitors will not be able to enter the show ring.
- 10. Each exhibitor is eligible to show one entry per class, except for fun & games classes.
- 11. All exhibitors in halter, showmanship and in-hand classes are required to wear a western hat or approved helmet.
- 12. Patterns for all pattern classes will be posted prior to show.
- 13. Exhibitors must attend 4 hours of practices and/or horse events to be eligible to show. It is mandatory that exhibitors attend at least 2 Keokuk County Expo Fair horse superintendent hosted ongrounds practice with their horse/pony.
- 14. For other rules, follow the Rules and Regulation for 4-H Equine shows in Iowa.

Tail extensions are allowed.

Halter Class Rules

- 1. Distinctions:
 - Miniature Horse: 38" and under at mature height (A&B minis).
 - b. Pony: 14.0 hands and under at mature height.
 - c. Horse: 14.1 hands and over at mature height.
 - d. Stallions will only be allowed to show in Weanling Halter (10.01).
 - e. Foals shall be born in current club year. (2024)
 - f. Yearlings shall have been foaled between Jan. 1, 2023, and Dec. 31, 2023.
 - g. Two-year-old shall have been foaled between Jan. 1, 2022, and Dec. 31, 2022.
- 2. Color Breed exhibits may only show in class 10.09.
- 3. Champion Halter– Top two horses from classes 10.01-10.10 will be chosen to be brought back for this class. <u>Champion & Reserve</u> awards will be presented for this class only.

Halter Classes

Light Horse Halter Classes <u>split by HORSE age</u> as shown below:

- 10.01 Halter Light Horse Weanling
- 10.02 Halter Light Horse Yearling
- 10.03 Halter Light Horse 2 & 3 Year-Old
- 10.04 Halter Light Horse Aged Mare 4 Years & Older
- 10.05 Halter Light Horse Gelding 4 Years & Older

All of the following Halter Classes are open to all HORSE ages:

- 10.06 Halter Miniature Horse
- 10.07 Halter Pony
- 10.08 Halter Open Mule, Donkey, Burro
- 10.09 Halter Color Breed
- 10.10 Halter Draft Horse

Showmanship Classes

- 11.01 Showmanship Junior (4th 6th grade completed)
- 11.02 Showmanship Intermediate (7th 8th grade completed)

• 11.03 Showmanship – Senior (9th - 12th grade completed)

Performance Class Rules

- 1. Junior, intermediate, and senior indicates riders' grade level, not age of animal.
- 2. There will be no loping obstacles in trail.
- 3. Each exhibitor may show in both horsemanship classes but cannot exhibit the same horse in each class.
- 4. Cart class is open to all horses, ponies, or draft horse. A parent/guardian must be present of cart.
- Ponies may enter all performance, timed or game classes except for Senior Western Pleasure class, Junior Western Pleasure class, Intermediate Western Pleasure class, Senior Ranch Horse Pleasure class, Junior Ranch Horse Pleasure class, and Intermediate Ranch Horse Pleasure class.
- 6. Each horse is eligible for only one (1) pleasure class. For example: If a horse enters Ranch Horse Pleasure, it cannot also enter Western Pleasure.
- 7. Wearing a helmet is mandatory if showing in a cart or hitch class.

Performance Classes

Performance classes split by EXHIBITOR age level as shown below: Junior: 4th -6th; Intermediate: 7th-8th; Senior: 9th - 12th graders

- 12.01 Performance Senior Pony Pleasure
- 12.02 Performance Intermediate Pony Pleasure
- 12.03 Performance Junior Pony Pleasure
- 12.04 Performance Draft Horse Walk-Trot
- 12.05 Performance Senior Walk-Trot Pleasure
- 12.06 Performance Intermediate Walk-Trot Pleasure
- 12.07 Performance- Junior Walk-Trot Pleasure
- 12.08 Performance Senior Western Pleasure
- 12.09 Performance Intermediate Western Pleasure
- 12.10 Performance Junior Western Pleasure
- 12.11 Performance Senior Walk-Trot Horsemanship
- 12.12 Performance Intermediate Walk-Trot Horsemanship
- 12.13 Performance Junior Walk-Trot Horsemanship

- 12.14 Performance Senior Horsemanship
- 12.15 Performance Intermediate Horsemanship
- 12.16 Performance Junior Horsemanship
- 12.17 Performance Senior Ranch Horse Pleasure
- 12.18 Performance Intermediate Ranch Horse Pleasure
- 12.19 Performance Junior Ranch Horse Pleasure
- 12.20 Performance Cart
- 12.21 Performance Working Ranch Horse
- 12.22 Performance Trail
- 12.23 Performance In Hand Trail
- 12.24 Performance Bareback Pleasure
- 12.25 Performance Hitch

Time Event / Fun & Games

Rules for timed events/games will follow rules from Rules and Regulations for 4-H Equine Shows in Iowa.

- Exhibitors may show up to two horses in a timed event.
- A 4-H or FFA t-shirt may be worn for the time event / fun & games.
- Riders must wear an ASTM/SEI approved helmet.

Speed Event Classes

- 13.01 Speed Event Poles
- 13.02 Speed Event Barrels
- 13.03 Speed Event Speed Race
- 13.04 Speed Event Flag Race

Fun & Games Classes

- 14.01 Fun & Games Egg & Spoon Race
- 14.02 Fun & Games Baby Bottle
- 14.03 Fun & Games Dizzy Cowboy
- 14.04 Fun & Games Musical Buckets
- 14.05 Fun & Games Costume

Horse & Pony Awards

Grand Champion Halter -

Reserve Grand Champion Halter - County Bank

Champion Light Horse Halter – Cassie O'Rourke – Grimm Company Real Estate

Champion Miniature Horse Halter - Cassie O'Rourke - Grimm Company Real Estate

Champion Pony Halter -

Champion Mule/Donkey/Burro Halter - The Feathered Farmhouse Senior Horse Showmanship - County Bank

Intermediate Horse Showmanship – The Feathered Farmhouse Junior Horse Showmanship - County Bank

Senior Walk-Trot Pleasure - Cassie O'Rourke - Grimm Company Real Estate

Intermediate Walk-Trot Pleasure – The Feathered Farmhouse
Junior Walk-Trot Pleasure – The Feathered Farmhouse
Senior Western Pleasure - Harned Underground Solutions - Tim & Katie
Harned

Intermediate Western Pleasure – The Feathered Farmhouse
Junior Western Pleasure - Harned Underground Solutions - Tim & Katie
Harned

Senior Pony Pleasure – The Feathered Farmhouse Intermediate Pony Pleasure – Skunk River Drafts Junior Pony Pleasure – The Feathered Farmhouse Champion Bareback Pleasure –

Champion Draft Horse -

Senior Walk-Trot Horsemanship - Bayer Crop Science – Williamsburg Intermediate Walk-Tot Horsemanship – Farmers Lumber Company Junior Walk-Trot Horsemanship – James Family Greenhouse & Produce Senior Horsemanship - Elite Sports

Intermediate Horsemanship – Farmers Lumber Company

Junior Horsemanship – Dar Eckley

Champion Cart Class - T.I.P. Rural Electric Cooperative

Senior Champion Trail – Barn Wired

Intermediate Champion Trail – The Feathered Farmhouse

Junior Champion Trail – Bayer Crop Science – Williamsburg

Champion In Hand Trail - Valerie Sieren & Family

Champion Hitch Class – Cassie O'Rourke – Grimm Company Real Estate

Champion Pony Walk-Trot – The Feathered Farmhouse

Ranch Horse - T.I.P. Rural Electric Cooperative

Senior Ranch Horse Pleasure – Valerie Sieren & Family
Intermediate Ranch Horse Pleasure – The Feathered Farmhouse
Junior Ranch Horse Pleasure – The Feathered Farmhouse
Senior Champion Timed Events/Games - Rick Bethke Family
Intermediate Champion Timed Events/Games – Brooks Family
Junior Champion Timed Events/Games - Jim & Mary K. Krier

Swine Department

Show: Friday, July 18th at 8:00 AM (farm class followed by derby and then regular)

Weigh-in: Wednesday, July 16^{th} 10:00 AM - 11:30 AM. Hogs must be unloaded on the north side of the barn and must be penned before 10:00 AM.

Superintendents: Tina Frank, Mike Bensmiller, & Brian Kitzman

- 1. All swine must be identified in 4HOnline by May 15th, and classes selected in FairEntry by July 1st.
- 2. Swine entering derby class and farm class must be at spring weighin on March 29th. We encourage **all** swine to attend weigh in.
- Pigs will not be unloaded off the trailers until the fair vet checks them in. NO EXCEPTIONS! Drug Affidavit and purebred paperwork must be brought to the superintendents/weigh-in table at fair weigh-in if not already turned into the Extension Office by requested date of July 1st.
- 4. Extension Office staff & swine superintendents are not responsible for making arrangements for swine going to market. All hogs will return home.
- All animals MUST have USDA county ear tags and be ear notched.
 If animal is purchased, exhibitor must be able to verify notches.
 NEW THIS YEAR 1st initial tag is free, replacement tags will be \$3.50/tag.
- 6. Days on Test: 109 Days

General Swine Division Rules

- 1. All swine must come show ready to the Expo Fair. Hair must be 5/8" or longer. NO clipping will be allowed at the EXPO; wash only.
- 2. Non-terminal show hogs may return home after fair.

- 3. Each exhibitor may nominate 10 hogs from which they may exhibit a maximum of 5 individual hogs. Pen of 3 entries may include any of the 5 hogs. Only 1 pen per exhibitor; you may divide within own pen and with own dividers.
- 4. All new swine exhibitors **MUST** have a premise ID number turned in to the Extension Office no later than **May 15**th. Exhibitors must also fill out an Animal Care & Management Disclosure Form (drug affidavit) and turn it in by the time of Expo Fair weigh-in.
- 5. First place hogs from each class will compete in the champion drives for their respective division. The second-place pig from the champions' class will enter the ring for selection of the Reserve Champion.
- 6. ALL swine, including farm raised, will be scanned and included in the carcass contest. See carcass contest rules on page 60.
- 7. Market swine under 220 lbs. or over 300 lbs. cannot compete in championship drive & are subject to docking in carcass contest. This does **NOT** apply to breeding gilts, derby, or farm class.
- 7. The Overall Grand Champion Market Pig and the Champion Breeding Gilt will go on to represent Keokuk County Expo Fair in the Best of the Best Show in Iowa County.
- 8. Class changes are only allowed by superintendents by Thursday, July 17th. Youth cannot make these changes. Superintendents must present to Extension Staff, and they will make the changes in FairEntry.
- 9. NO pigs will be released before the Sunday release time at 6:00 AM.
- 10. Rules and regulations are subject to change due to state vet rules.
- 11. *NEW THIS YEAR* Supreme Showmanship, Saturday, July 19th, Time TBD. Rules and details will be announced before Fair.

Spring Weigh-In & Tagging

- 1. Spring weigh-in will be held March 29th from 8:00 AM 10:00 AM at the Keokuk County Expo Fairgrounds.
- 2. Only derby and farm class pigs are required to attend spring weighin. Pigs not brought to weigh-in may NOT be shown in these classes. **Derby and farm class pigs will have a maximum weight of 75 lbs. at weigh-in.** There will be a sign-up for swine weigh-in for a

- timeslot to attend.
- 3. It is highly encouraged to bring all pigs to weigh-in for ear notching and tagging.
- 4. Paperwork for notching and tagging must be to the Extension Office by May 15th.
- 5. By May 15th, the exhibitor must enter ALL animal information into 4-HOnline.

Derby Class

- 1. Derby Class is determined by gender and beginning weight. Main focus is rate of gain.
- 2. Max final weight does not apply. Pigs have a maximum weight of 75 lbs. at spring weigh-in.
- 3. Derby pigs may **ONLY** be shown in Pen of 3 and derby classes and will NOT be eligible for Best of the Best Show. They **WILL** be scanned to compete in the carcass contest.

Market Hogs (Gilts or Barrows)

- 1. Market hogs will be classed by sex and ending weights.
- You may choose to show a purebred market barrow or gilt in the commercial market class, but it may not also be shown in the purebred class.
- 3. First place market barrows and gilts will compete in the champion drives for their respected division. The second-place pig from the champion class will enter the ring for the selection of the Reserve Champion.
- 4. Pigs may show in both Pen of 3 and market class but must be nominated in FairEntry.

Purebred Market Gilts & Purebred Market Barrows

- 1. Pigs may show in both Pen of 3 and purebred class but must be nominated in FairEntry.
- Exhibitors showing purebred animals will have to bring registration papers to the Extension Office by July 1st, or to fair weigh-in. If papers are not filed, the animal cannot be shown in the purebred class.
- 3. Registration for purebred swine must be in the exhibitor's name

or show a logical family relationship to be eligible for this class.

4. There must be at least 2 purebreds of either sex to be classed by sex. Otherwise, they will show together by fair ending weight.

Commercial Breeding Gilt

- 1. Breeding gilts will be classed by their ending fair weight (weight limit does not apply).
- 2. Breeding gilts may be shown in the Pen of 3 class but may not be shown in the derby individual class or in the market class.
- 3. Gilts are allowed only to show once individually in a chosen class, either Purebred Breeding Gilt or Commercial Breeding Gilt.
- 4. First place breeding gilts will compete in the champion drive for their or respective divisions.
- 5. The second-place pig from the champion class will enter the ring for the selection of the Reserve Champion.

Purebred Breeding Gilt

- Purebred breeding gilts will be classed by ending weight (weight limit does not apply).
- 2. At least 2 exhibitors must show to have a class. Otherwise, they will show with Commercial Breeding Gilts.
- First place purebred gilts will compete in the champion drive for their respective divisions. Second place will enter the ring for Reserve Champion purebred gilt.
- 4. The Champion Purebred Breeding Gilt will compete for the Best Overall Grand Champion Breeding Gilt.
- 5. Pigs may show in both Pen of 3 and purebred class but must be nominated in FairEntry.

Pen of Three

- 1. The pen of three can be any sex of pigs.
- 2. 3 pigs can be any of your 5 individual pigs that are the most uniform.

Swine Farm Class

1. Participants may bring their home-raised swine.

- 2. Participants can bring up to four pigs. Entrants in the class WILL be eligible to show other pigs in the Keokuk County Expo 4-H swine show.
- 3. Face-to-face interview will take place at the Extension Office from 10:00 AM to 11:00 AM on Thursday, July 17th.
- Farm-raised swine will be included in the Carcass (page 60) & Rate of Gain contests of regular swine show & are eligible to participate in Showmanship of the regular swine show.
- 5. Farm Class swine will have a maximum beginning weight of 75 lbs. at spring weigh-in.

Swine Classes

- 40.01 Individual Derby Barrow
- 40.02 Individual Derby Gilt
- 41.01 Individual Market Barrow
- 41.02 Individual Market- Gilt
- 42.01 Commercial Breeding Gilt
- 43.01 Purebred Market Barrow
- 43.02 Purebred Market Gilt
- 44.01 Purebred Breeding Gilt
- 45.01 Pen of Three
- 58.01 Junior Showmanship
- 58.02 Intermediate Showmanship
- 58.03 Senior Showmanship

Swine Awards

Champion Derby Pig - Bayer Crop Science - Williamsburg Reserve Champion Derby Pig - Show Stoppers Equipment / Vittetoe Inc.

Champion Individual Market Barrow - Deke Wood Family Reserve Champion Individual Market Barrow - Harned Underground Solutions - Tim & Katie Harned

Champion Individual Market Gilt - Rob & Tina Frank family Reserve Champion Individual Market Gilt - Brian Kitzman Champion Breeding Gilt - Brian Kitzman Reserve Champion Breeding Gilt - Benny's Feed & Agri-King Champion Purebred Market Gilt - Bombei & Sons Show Pigs Reserve Champion Purebred Market Gilt - Rob & Tina Frank Family Champion Purebred Market Pig - Bombei & Sons Show Pigs Reserve Champion Purebred Market Pig - Bombei & Sons Show Pigs Champion Purebred Breeding Gilt – Jim & Mary K. Krier

Company Real Estate
Overall Grand Champion Breeding Gilt Banner - Brothers Market
Overall Reserve Champion Breeding Gilt Banner - Cassie O'Rourke Grimm Company Real Estate

Reserve Champion Purebred Breeding Gilt – Cassie O'Rourke – Grimm

3rd Place Overall Breeding Gilt Banner - Bombei & Sons Show Pigs 4th Place Overall Breeding Gilt Banner - Farmers' Coop Association/Vision Ag

Overall Grand Champion Market Pig Banner - Rob & Tina Frank Family Overall Reserve Grand Champion Market Pig Banner - Bombei & Sons Show Pigs

3rd Place Overall Market Pig Banner - Bombei & Sons Show Pigs
4th Place Overall Market Pig Banner - Keoco Auction Company
Champion Market Pen of 3 - Bombei & Sons Show Pigs
Reserve Champion Market Pen of 3 - Bayer Crop Science - Williamsburg
Senior Champion Farm Class - Benny's Feed & Agri-King
Senior Reserve Champion Farm Class - Benny's Feed & Agri-King
Intermediate Champion Farm Class - Mary Beth Knipfer/Grimm

Company Real Estate
Intermediate Reserve Champion Farm Class – Mary Beth

Knipfer/Grimm Company Real Estate

Junior Champion Farm Class - Benny's Feed & Agri-King

Junior Reserve Champion Farm Class Swine - Benny's Feed & Agri-King

Rate of Gain Champion - Elmer Greiner family

Senior Showmanship - County Bank

Intermediate Showmanship - Cassie O'Rourke - Grimm Company Real Estate

Junior Showmanship - County Bank

Bucket Bottle Department

Interviews: Sunday, July 13th in the Extension Office; times TBD.

Show: Friday, July 18th at 4:00 PM

Superintendents: Valerie Sieren, Heather Snedigar, & Leann Voyles

- 1. All bucket bottle animals must be identified in 4HOnline by May 15th, and classes selected in FairEntry by July 1st.
- 2. Interview schedule will be posted a week prior to interviews.
- 3. Exhibitors should wear a 4-H shirt and jeans/shorts to interview.
- 4. Exhibitor must bring their completed record book with them to their interview.
- 5. Special bucket bottle record books can be obtained from the Extension Office and must be turned in when interviewed.
- 6. Each exhibitor will be interviewed about management & care of their animal(s).
- 7. Judging will be based on:
 - a. A completed record book and interview.
 - b. What the member has learned about caring for and raising the animal
 - c. The fitting and showing of the animal (according to beef or dairy guidelines) with emphasis on what the member learned during the process.
 - d. General health, condition, and management of the animal, and the exhibitor's knowledge of these areas.
 - Conformation or quality of the animal will not be considered, as purchase should not be made on this basis.
- 8. Exhibitors will be scored by the following:
 - a. 60% the interview & report
 - b. 40% showing the animal
- 9. Calves/lambs/goats must be stalled in the barn beginning July 16th between 11:00 AM and Noon. Exhibitors/parents must stay by pen to sign-in with superintendents.
- 10. Exhibitors that have previously won will be moved up to a higher category.

Division Rules

- 1. Animals must be bottle or bucket fed (no nursing permitted).
- 2. Lamb and goats MUST be castrated. NO EXCEPTIONS! Bull calves not mandatory.
- 3. Animals MUST be ID'ed with a 4-H or 840 tag. 4-H tags are available at the Keokuk County Extension Office. First tag is free

after that is a fee.

- 4. Any newborn or orphaned lamb, goat, calf, steer or heifer, dairy, beef, or crossbred that is born between January 1, 2025, and April 30th, 2025, may be shown.
- 5. If purchased, the animal must be purchased and in possession of member within 2 weeks of birth.
- 6. Scrapies Tags are <u>MANDATORY</u> in all sheep and goat projects. Animals will not be allowed to come to Expo Fair without tags.
- 7. Calves will be shown at halter. Lambs/goats may be shown at halter or at hand.
- Classes will be adjusted by the department superintendents using the factors of age and number of participants in each age group.
 Classes may be split depending on number of entries and is at the discretion of the Bucket/Bottle department's superintendents.
- 9. Exhibitors may keep their animal(s) for breeding or market classes for the following year's Expo or sell privately.
- 10. Bucket bottle calves need to be broke to tie. They will have pens, but if a safety concern arises, they will need to be tied.
- 11. Bottle bucket lambs or goats may be in the pen with exhibitors' other sheep/goats.
- 12. Lambs/goats will show first, followed by the calves.
- 13. Exhibitors may show one animal per species.
- 14. Age Divisions are as follows:
 - a. Junior: 4th- 6th graders; Intermediate: 7th- 8th graders; Senior: 9th- 12th graders

Bucket Bottle Classes

- 46.01 Lamb/Goat Junior (4th 6th grade completed)
- 46.02 Lamb/Goat Intermediate (7th 8th grade completed)
- 46.03 Lamb/Goat Senior (9th 12th grade completed)
- 47.01 Calf Junior (4th 6th grade completed)
- 47.02 Calf Intermediate (7th 8th grade completed)
- 47.03 Calf Senior (9th 12th grade completed)

Bucket Bottle Awards

Junior Champion Bucket Bottle Lamb/Goat - Barn Wired
Junior Reserve Champion Bucket Bottle Lamb/Goat - Barn Wired

Intermediate Champion Bucket Bottle Lamb/Goat - Harned Underground Solutions - Tim & Katie Harned Intermediate Reserve Champion Bucket Bottle Lamb/Goat - Barn Wired

Senior Champion Bucket Bottle Lamb/Goat - Nathan & Sharon Fritchen Family

Senior Reserve Champion Bucket Bottle Lamb/Goat - Harned Underground Solutions - Tim & Katie Harned Junior Champion Bucket Bottle Calf - Barn Wired Junior Reserve Champion Bucket Bottle Calf - Flander Family Farm Intermediate Champion Bucket Bottle Calf - Cassens' Mill Intermediate Reserve Champion Bucket Bottle Calf - Barn Wired Senior Champion Bucket Bottle Calf - Brothers Market Senior Reserve Champion Bucket Bottle Calf - Barn Wired

Sheep Department

Show: Thursday, July 17th at 8:00 AM in Show Ring (market pens will be judged first)

Superintendents: Anne Axmear, Stephen Clarahan, & Tiffany Tremmel

General Sheep Rules

- 1. All sheep must be identified in 4HOnline by May 15th, and classes selected in FairEntry by July 1st.
- 2. Market Lamb beginning weigh-in date: May 3rd
- 3. Market Lamb ending weigh-in date: July 16th
- 4. ALL lambs need to be penned by 9:00 AM before weigh-in. NO EXCEPTIONS.
- 5. Days on test: 75 days
- 6. All Livestock Health Requirements and Rules and Regulations apply (see pages #30-31).
- 7. ALL sheep MUST weigh in at the Spring weigh in on May 3rd.
- 8. All lambs must have 4-H/FFA tag and Scrapie Tag. *NEW THIS YEAR* 1st initial tag is free, replacement tags will be \$3/tag.
- 9. Exhibitors are expected to care for their sheep in an acceptable manner. No muzzles are allowed. No drenching is allowed. Any abusive care including slapping or excessive modification of meat goats will be grounds for disqualification at the discretion of show

- superintendents, Extension staff, and Fairboard.
- 10. Market and commercial lambs must be slick shorn prior to entering the check-in line. No electric or battery-operated clippers can be used on any market lamb, commercial ewe, or non-fitted purebred ewe on the Fairgrounds.
- 11. No coloring agent or paint is allowed to be used on any sheep. Sheep in violation will not be allowed to show.
- 12. Showmanship Classes will be divided by age divisions:
 - a. Junior: $4^{th} 6^{th}$ graders; Intermediate: $7^{th} 8^{th}$ graders; Senior: $9^{th} 12^{th}$ graders
- 13. *NEW THIS YEAR* Supreme Showmanship, Saturday, July 19th, Time TBD. Rules and details will be announced before Fair.

Breeding Sheep Rules

- Animals shown in breeding classes (28.01, 28.02, 29.01, 29.02, 29.03, 30.01, 30.02, and 30.03) are <u>not eligible</u> to be shown in Individual Market Classes.
- 2. Champion ewe class will be composed of the first and second place ewes provided they receive blue awards. Champion and Reserve lambs will compete in the Supreme Female Drive.
- 3. Each exhibitor may enter a max of 3 ewe lambs and/or 3 yearling ewes per breeding class.
- 4. All breeding sheep must be sheared at fair weigh in time.
- 5. Ewes exhibited in the purebred ewe classes cannot be exhibited as commercials ewes.
- 6. Registration papers must be presented at fair weigh-in for registered lambs.

Purebred Breeding Sheep Classes

• 28.01 Purebred Ewe Lamb

 Breeds will show in separate breed classes (provided there are at least 2 of each breed present). Entries in purebred lamb classes must be born after January 1st, 2025, and registered in their respective breed association.

28.02 Purebred Yearling Ewe

 Breeds will show in separate breed classes (provided there are at least 2 of each breed present). Entries in Purebred Yearling Ewe Class must be born between September 1st, 2023, and December 31st, 2024, and registered in their respective breed associations.

Commercial Ewe Lamb

1. Entries must be born after January 1st, 2025. Classes will be split by face color.

Commercial Ewe Lamb Classes

- 29.01 Black Face
- 29.02 White/Speckled Face
- 29.03 All Other Breeds

Commercial Yearling Ewe

- 1. Entries must have had a lamb in the fall of 2024 or spring of 2025.
- 2. Entries must be born between September 1st, 2023, and December 31st, 2024.
- 3. Classes will be split by face color.

Commercial Yearling Ewe Classes

- 30.01 Black Face
- 30.02 White/Speckled Face
- 30.03 All Other Breeds

Market Sheep Rules

- 1. Exhibitors may nominate up to 15 (black, white, speckled, or hair lambs) from which they may exhibit a total of 6 individual lambs (pen lambs are in addition to the 15 nominated).
- 2. It is suggested that lambs weigh at least 80 pounds by Expo. Wet animals will be docked 5 pounds.
- 3. Lambs must be slick shorn upon arriving on Fairgrounds.
- 4. Lambs must be born after January 1st, 2025.
- 5. Classes will be divided based on weight by the superintendents after fair weigh-in.
- 6. First and second place animals may compete in the championship class for their division provided they receive blue ribbons.

 Champion and Reserve lambs will compete in the Supreme Market

- Lamb Drive.
- 7. The Overall Grand Champion Market Lamb and the Champion Breeding Ewe will go on to represent Keokuk County Expo Fair in the Best of the Best Show in Iowa County.
- 8. Lambs shown in Market Classes may not be shown in Purebred or Commercial Ewe Classes.

Feeder Lamb Pen Rules

The objective of the project is to weigh-in and feed a group of lambs for market.

To be nominated:

- Lambs must be weighed, and ear tagged at spring weigh-in and designated as pen lambs on the identification form, and weighed again at fair weigh in.
- 2. Lambs must be slick shorn before check-in at Expo. Lambs must be docked & castrated.
- 3. You can nominate 6 lambs with a pen of 2 4.
- 4. Pen Lambs must be penned together at the Expo fair by 9:00 AM before weigh-in on July 16th.
- 5. Individual lambs may be entered in the carcass contest. See contest rules on page 60 of fair book.
- 6. Individual lambs are not eligible for rate of gain. Rate of gain will be awarded on pen average.
- 7. Rate of gain and project records for 4-H and FFA are to be kept and used in the evaluation during the show for all sheep weighed.
- 8. The class will be judged at the pen at 8:00 AM. Exhibitor must be present.
- 9. One animal from the pen may be shown in an individual market class. Entry must be designated in FairEntry by July 1st.

Feeder Lamb Pen Class

• 31.01 Feeder Lamb Pen

Produce Lamb Rules

1. The lamb must have been raised from an ewe owned by the exhibitor and the lamb must have been raised by the exhibitor. Produce lambs cannot be shown in another market class.

Produce Lamb Classes

- 32.01 Produce Ewe
- 32.02 Produce Wether

Market Wether Classes

- 33.01 White/Speckled Face
- 33.02 Black Face
- 33.03 All Other Breeds

Market Ewe Lamb Classes

- 34.01 White/Speckled Face
- 34.02 Black Face
- 34.03 All Other Breeds

Showmanship Classes

- 35.01 Junior (4th 6th grade completed)
- 35.02 Intermediate (7th 8th grade completed)
- 35.03 Senior (9th 12th grade completed)

Sheep Awards

Champion Feeder Pen - MidWestOne Bank

Reserve Champion Feeder Pen - Harned Underground Solutions- Tim & Katie Harned

Champion Purebred Ewe Lamb-

Reserve Champion Purebred Ewe Lamb -

Champion Black Face Commercial Ewe Lamb - Sprouse Family Club Lambs

Reserve Champion Black Face Commercial Ewe Lamb – Kevin Greiner Family

Champion White/Speckled Face Commercial Ewe Lamb - Sprouse Family Club Lambs

Reserve Champion White/Speckled Face Commercial Ewe Lamb – Kevin Greiner Family

Champion Purebred Yearling Ewe - Jennifer Clarahan

Reserve Purebred Yearling Ewe - Harned Underground Solutions - Tim

& Katie Harned

Champion Commercial Yearling Ewe - Bayer Crop Science -

Williamsburg

Reserve Champion Commercial Yearling Ewe - Baylor Crop Science – Williamsburg

Champion Commercial Ewe Lamb AOB – Cassie O'Rourke – Grimm Company Real Estate

Reserve Champion Commercial Ewe Lamb AOB – Cassie O'Rourke – Grimm Company Real Estate

Supreme Champion Female Banner – Feathered Farmhouse

Reserve Supreme Champion Female Banner - Axmear Ag Farms Inc.

3rd Place Overall Female Banner - Hinnah Farms

4th Place Overall Female Banner – Barn Wired

Champion Produce Market Wether - Axmear Ag Farms Inc.

Reserve Champion Produce Market Wether - Axmear Ag Farms Inc.

Champion Black Face Market Wether - Cassie O'Rourke - Grimm Company Real Estate

Reserve Champion Black Face Market Wether - Cassie O'Rourke - Grimm Company Real Estate

Champion White/Speckled Face Market Wether - Harned Underground Solutions - Tim & Katie Harned

Reserve Champion White/Speckled Face Market Wether - Harned Underground Solutions - Tim & Katie Harned

Champion Produce Market Ewe Lamb - Bayer Crop Science - Williamsburg

Reserve Champion Produce Market Ewe Lamb - Bayer Crop Science - Williamsburg

Champion Black Face Market Ewe Lamb - Cassie O'Rourke - Grimm Company Real Estate

Reserve Champion Black Face Market Ewe Lamb - Cassie O'Rourke - Grimm Company Real Estate

Champion White/Speckled Face Market Ewe Lamb - Fisher Family Club Lambs

Reserve Champion White/Speckled Face Market Ewe Lamb - Fisher Family Club Lambs

Champion Market Ewe AOB – Jennifer Clarahan

Reserve Champion Market Ewe AOB – Mary Beth Knipfer/Grimm

Company

Rate of Gain Champion - Sigourney Financial Services
Supreme Champion Market Lamb Banner – Deke Wood Family
Reserve Supreme Champion Market Lamb Banner - Harned
Underground Solutions - Tim & Katie Harned
3rd Place Overall Market Banner - Brothers Market
4th Place Overall Market Banner - T.I.P. Rural Electric Cooperative
Senior Showmanship - County Bank

Intermediate Showmanship - Show Stoppers Equipment / Vittetoe, Inc. Junior Showmanship - The Feathered Farmhouse

Goat Department

Show: Thursday, July 17th at 10:00 AM (or following the sheep show) **Superintendents:** Anne Axmear, Stephen Clarahan, & Tiffany Tremmel

General Goat Division Rules

- 1. All goats must be identified in 4HOnline by May 15th, and classes selected in FairEntry by July 1st.
- 2. Market Goats Beginning Weigh-In Date: May 3rd (all goats must be born after January 1, 2025)
- 3. Market Goat ending weigh-in: July 16th
- 4. Goats must be penned by 9:00 AM before weigh-in. NO EXCEPTIONS.
- 5. Days on Test: 75 days
- 6. <u>All meat goats MUST weigh in at Spring weigh-in on May 3rd and Fair weigh-in on July 16th.</u> (All market goats must be weighed in for ending weight)

Dairy Goat Rules

- 1. Exhibitors may enter a maximum of six goats, but no more than two per class.
- 2. Entries may be grade or registered.
- 3. No horns are allowed on dairy does.
- 4. All goats must have 4-H/FFA tag and Scrapie Tag.
- 5. All animals must have 4-H/FFA ear tags.
- 6. No intact male goats are allowed on the fairgrounds.
- 7. All entries must be in place by 12:00 PM Wednesday.

8. Dairy goats will be split into divisions depending on the entries by age.

Meat Goat Rules

- 1. All Livestock Health Requirements and Rules and Regulations apply (see pages #30-31).
- 2. ALL goats MUST weigh in at the Spring weigh in on May 3rd.
- 3. Exhibitors may enter a maximum of 8 goats, but no more than 2 per class.
- 4. Market Wethers must weigh a minimum of 50 lbs. All meat goats (both market and breeding) will be shown by weight.
- 5. Breeding meat goats will be split into divisions by age and weight.
- Age: meat goats must have kid teeth in normal positions at time of Fair weigh-in. Any meat goat having lost any kids teeth will be disqualified.
- 7. Hair: all market wethers AND market does must be uniformly clipped with 3/8" length of hair or less above the knee and hock joints to include the head, excluding tail, prior to arrival on the Fairgrounds.
- 8. Fitting is allowed. 4-H'er must be actively involved and participating. Painting, powdering, dyeing and use of color agents is not allowed. Animals which show evidence of this will not be permitted into the show ring.
- Exhibitors are expected to care for their goats in an acceptable manner. No muzzles are allowed. No drenching is allowed. Any abusive care including slapping or excessive modification of meat goats will be grounds for disqualification at the discretion of show superintendents, Extension staff, and Fairboard.
- 10. Goats can be registered or commercial. Registered entries must have registration included on the Livestock ID Form and registration papers must be presented at Fair weigh-in.
- 11. Produce Meat Goat: the goat must have been raised from a doe owned by the exhibitor and the goat must have been raised by the exhibitor. Produce goats may not be shown in another market class. Wethers and does will be shown in the same class.
- 12. All goats must have 4-H/FFA tag and Scrapie Tag. *NEW THIS YEAR* 1st initial tag is free, replacement tags will be \$3/tag.

- Males must be castrated.
- 14. Showmanship classes will be divided by age divisions: Junior Exhibitors are grades 4-6, Intermediate Exhibitors are grades 7-8, Senior Exhibitors are grades 9-12.
- 15. The Overall Grand Champion Market Goat and the Champion Breeding Doe will go on to represent Keokuk County Expo Fair in the Best of the Best Show in Iowa County.
- 16. *NEW THIS YEAR* Supreme Showmanship, Saturday, July 19th, Time TBD. Rules and details will be announced before Fair.

Goat Classes

- 36.01 Dairy Goat
- 37.01 Market Wether
- 37.02 Market Doe
- 37.03 Market All Other Breeds
- 37.04 Market Produce
- 38.01 Breeding Does (under 1 year of age as of August 1)
- 38.02 Breeding Doe (over 1 year of age as of August 1)
- 38.03 Breeding Aged Doe (over 2 years of age)
- 38.04 Breeding All Other Breeds
- 39.01 Showmanship Junior (4th 6th grade completed)
- 39.02 Showmanship Intermediate (7th 8th grade completed)
- 39.03 Showmanship Senior (9th 12th grade completed)

Meat Goat Awards

Champion Market Wether - James Family Greenhouse & Produce Reserve Champion Market Wether – Valerie Sieren & Family Champion Market Doe - Hinnah Farms

Reserve Champion Market Doe - Hinnah Farms Champion Market AOB – Cassie O'Rourke – Grimm Company Real Estate

Reserve Champion Market AOB – Valerie Sieren & Family Supreme Champion Market Goat Banner – Feathered Farmhouse Reserve Supreme Champion Market Goat Banner - Elite Sports 3rd Place Overall Market Goat Banner – Feathered Farmhouse 4th Place Overall Market Goat Banner - Flander Family Farm Champion Breeding Doe (under 1 year of age) - Harned Underground Solutions - Tim & Katie Harned

Reserve Champion Breeding Doe (under 1 year of age) - Harned Underground Solutions - Tim & Katie Harned

Champion Breeding Doe (over 1 year of age) – Valerie Sieren & Family Reserve Champion Breeding Doe (over 1 year of age) – Valerie Sieren & Family

Champion Breeding Doe – Aged – Valerie Sieren & Family Reserve Champion Breeding Doe – Aged –

Champion Breeding Doe – AOB – Mary Beth Knipfer/Grimm Company Reserve Champion Breeding Doe – AOB – Mary Beth Knipfer/Grimm Company

Supreme Champion Breeding Doe Banner – Valerie Sieren & Family Reserve Supreme Champion Breeding Doe Banner - Bayer Crop Science - Williamsburg

3rd Place Overall Breeding Doe Banner - English Valleys FFA 4th Place Overall Breeding Doe Banner - Hinnah Farms Champion Goat Rate of Gain - Hinnah Farms Senior Goat Showmanship - Bayer Crop Science - Williamsburg Intermediate Goat Showmanship – The Feathered Farmhouse Junior Goat Showmanship – Steve & Megan Menke Family

Beef Department

Show: Saturday, July 19th at 8:00 AM (Pen of Three pens will be judged in barn first)

Superintendent: David Weber, Kyle Huber, & Mike Noel

General Beef Division Rules

- 1. All beef must be identified in 4HOnline by May 15th, and classes selected in FairEntry by July 1st.
- 2. Market Beef must have attended beginning weigh in to be eligible to show.
- 3. Market Beef must record an ending weight at Expo fair weigh in on July 16th from 7:00 to 9:00 AM.
- All cattle must be there by 9:00 AM. ALL Beef need to be tied up; no penned calves allowed EXCEPT Feeder Pens and Cow/Calf pairs.
- 5. Days on test: 222 days

- 6. Returning bucket bottle calves being shown as breeding beef must be designated in 4-HOnline by May 15th. Market Beef must be verified in 4-HOnline by February 1st.
- 7. Any cattle being shown as a Return Bucket Bottle at 2025 Expo must have been weighed in at the winter weigh-in on December 9th to be eligible to show.
- 8. Market Beef class entries limited to heifers/steers born no sooner than Jan. 1st, 2024.
- 9. Lost ear tags need to be replaced immediately, and before Expo fair weigh-in. Stop into the Extension Office for a replacement tag. *NEW THIS YEAR* 1st initial tag is free, replacement tags will be \$5/tag. A photo of the animal missing the ear tag and another photo with the new tag is required to be submitted to the Extension Office before fair.
- 10. All cattle must wear a neck tie up at night.
- 11. No one is permitted to be behind the chain linked fence. Exhibitors and animals must be in front of the chain linked fence and be able to hear the intercom speakers. All livestock trailers must be parked in designated trailer parking spots. Only beef tie-outs are allowed in the beef tie-out area from 9 pm to 6 am on Wednesday, Thursday, and Friday night of Expo Fair. This is the only exception and time animals are allowed to be behind the chain linked fence.
- 12. Any show bill corrections must be submitted to superintendents no later than 12:00 PM on Friday, July 18th.
- 13. A minimum of 2 of the same breed are needed to create a class.
- 14. The Overall Grand Champion Market Beef and the Champion Breeding Heifer will go on to represent Keokuk County Expo Fair in the Best of the Best Show in Iowa County.
- 15. *NEW THIS YEAR* Supreme Showmanship, Saturday, July 19th, Time TBD. Rules and details will be announced before Fair.

Beef Tie Out Rules

- *NEW THIS YEAR* Keokuk County is providing tie-out space for only individual market steers, market heifers, breeding heifers, and prospect calves. NO pens of three, cow/calf pairs, bucket bottle calves, etc. will be allowed to tie-out.
- 2. Failure to comply with any and all rules will result in one or more

of the following: loss of tie-out privilege for the current or next year's fair, premiums forfeited, awards/placings revoked including Best of the Best.

- 3. Tie-outs will be located on the north side of the chain linked fence that runs east and west located south of the horse arena. See page
 5 for a map.
- 4. Cattle cannot be tied outside until after 9:00 pm so the general public can view animals stalled in the barn. Cattle must be stalled back in the barn by 6 am the next day.
- It is required that all tied-out beef be tied out with no more than 2
 feet of rope and have neckties. ALL cattle must have a necktie. No
 feed bunks/pans, water etc. are allowed in the tie outs for safety
 reasons.
- 6. Beef tie-out spots are not assigned but available at a first come, first serve basis. Members are allowed only 1 spot per animal (typically 3 feet allowed per animal). Cattle put out before 9 pm will be asked to go back to the barn and will lose their privilege to tie-out. Members who try to mark or save spots will also lose their privilege to tie-out.
- 7. You are not allowed to move or rearrange spots of others. No generators, pens, or tents allowed in tie outs. No extension cords will be allowed in the tie outs.
- 8. Members are responsible for picking up after themselves each night and helping at Sunday tear down. Everything will need to be cleared out each day, including halters, neck ties, etc.
- Cattle are **NOT** allowed to be tied out **Saturday night** due figure 8 races. See rule number 2 for those who attempt to tie out Saturday night.
- 10. With 4-H and FFA member's using beef tie-outs they are assuming the RISK of participating. By participating, 4-H and FFA members agree to RELEASE from LIABILITY, INDEMNIFY and HOLD HARMLESS the State of Iowa, the Board of Regents of the State of Iowa, Iowa State University and Iowa State University Extension and Outreach and their officers, employees, agents, and Expo Fairboard from any and all claim and/or cause of action arising out of and related to any injury, loss, penalties, damage, settlement, costs or other expenses or liabilities that occur as a result of their participation.

11. All beef exhibitors regardless if they plan to tie-out or not are required to fill out the Keokuk County Expo Fair Beef Waiver. Forms will be available at the extension office and will be a question asked in FairEntry.

Dairy Cattle Rules

- 1. Any dairy female classes will be divided by age.
- 2. Exhibitors may show no more than 4 individuals.
- 3. All animals must be in place by 12:00 PM on Wednesday.
- 4. All animals must have the birth date in 4-HOnline by May 15th. All animals without recorded birthdates will be disqualified.

Dairy Cattle Classes

- 47.01 Brown Swiss
- 47.02 Holstein
- 47.03 Jersey

Market Beef Pen of Three Rules

- 1. Exhibitors must be at their pen for judging promptly at 8:00 am.
- 2. Exhibitors may weigh in and exhibit 3 animals. They must be weighed in at December weigh-in and will be re-weighed at Expo to determine weight and rate of gain. If a beef pen animal dies before fair exhibitors can still bring the remaining live animals. Exhibitors should make note of the death in pen records and alert a Superintendent.
- 3. Calves of any breed or sex are accepted.
- 4. Animals must be dehorned.
- 5. Only one animal from the pen of 3 may show in an individual market class and must be designated in FairEntry by July 1st.
- 6. Pen of 3 calves may be washed and brushed before arrival to Fair, but no clipping (unless being shown as a market entry), or coloring.
- 7. The pen is eligible for only one ribbon and one rate of gain placing as a pen average.
- 8. The average of the pen of 3 for carcass value per day on feed will be used to place a champion and reserve champion pen carcass. Carcass premium will be configured by placing them as an individual.
- 9. Awards: The Grand Champion Beef Pen of Three will be awarded

- for best animals and records.
- Senior, Intermediate, and Junior Champion Beef Pen of Three's will be awarded to individuals with the most knowledge of their project.
- 11. Any artificial means of removing or remedying physical defects of conformation in animals exhibited will be considered as fraud and deception. No unnatural means of providing an animal feed, water, or other fluids (i.e., stomach pump etc.) will be allowed. All animals giving evidence of such treatment will be barred from exhibition.
- 12. The Pen of Three's will compete in their own carcass and rate of gain contests.

Market Beef Pen of Three Class

48.01 Market Beef - Pen of Three

Return Bucket Bottle Rules

- Return Bucket Bottle animals are calves that were shown the previous year in the 4-H Bucket Bottle Show OR the Clover Kids Show.
- 2. ALL Return Bucket Bottle animals must be weighed in at the 12/7/24 weigh-in.
- 3. Exhibitors bringing back a return bucket bottle calf are NOT required to show the animal in these Return Bucket Bottle classes. They may instead choose to show the animal in the market or breeding shows in the appropriate classes.
- 4. Exhibitors may NOT show the same animal in the Return Bucket Bottle classes as the individual market or breeding show classes.
 - a. <u>Example 1:</u> A Return Bucket Bottle Breeding Heifer showing in class 51.01 may <u>NOT</u> also show in any class numbered 50.01-50.02.
 - b. <u>Example 2:</u> A Return Bucket Bottle Market Heifer in Class 51.02 may NOT also show in class 53.04, Individual Market Heifer.
 - c. <u>Example 3:</u> A Return Bucket Bottle Market Steer in Class 51.03 may NOT also show in any numbered classes 53.01-53.03, Individual Market Steer.
- 5. There will be a prize given to the winners of classes 51.02 and

- 51.03. Those winners will compete for the overall Grand Champion Market Return Bucket/Bottle award.
- 6. There must be at least 2 animals entered in each of the market classes to keep the Return B/B Market Heifers and Steers separated. In the event there are not 2 heifers signed up for Market Heifer class OR there are not two steers signed up for Market Steer, the heifers and steers will be combined into one overall Return Market Bucket/Bottle class. This will be determined by the superintendents after the fair weigh-in on Wednesday, July 16th.
- 7. The winner of class 51.01 may NOT compete in the Supreme Champion Female Drive but may be brought in for the appropriate showmanship class (determined by exhibitor's age).
- 8. The winner of class 51.02 may NOT compete for Grand Champion Market Heifer but may be brought in for the appropriate showmanship class (determined by exhibitor's age).
- 9. The winner of class 51.03 may NOT compete for Grand Champion Market Steer, but may be brought in for the appropriate showmanship class (determined by exhibitor's age).
- 10. Market Return Bucket/Bottle Animals will compete in their own carcass and rate of gain contests.

Return Bucket Bottle Classes

- 51.01 Return Bucket Bottle Breeding Heifer
- 51.02 Return Bucket Bottle Market Heifer
- 51.03 Return Bucket Bottle Market Steer

*NEW*Prospect Calves

- 1. <u>Prospect calves are a weaned calf born between August 1st, 2024 and May 15th, 2025.</u>
 - a. Bull calves must be born between January 1st, 2025 and May 15th, 2025, otherwise they must be castrated.
- 2. Classes will be divided by heifer, steers/bulls, or age (depending on numbers).
- 3. Calves must have a 4-H or 840 ear tag. 4-H tags are available at the Keokuk County Extension Office. First tag is free after that is a fee.
- 4. Calves must be entered into 4-HOnline under the "Beef,

- Feeder/Prospect Calf" animal type by May 15th.
- 5. Calves must be entered into FairEntry by July 1st.
- 6. Prospect calves will be tied.

Prospect Calves Classes

- 49.01 Weaned Heifer Prospect Calf
- 49.02 Weaned Steer/Bull Prospect Calf

Feeder Calves

- 1. Feeder Calves are specifically from the cow/calf project.
- 2. Classes will be divided by heifer, steers/bulls, or age (depending on numbers).
- 3. Calves are recommended to be at least 2 months of age (born by May 15th)
- 4. Calves must have a 4-H or 840 ear tag. 4-H tags are available at the Keokuk County Extension Office. First tag is free after that is a fee.
- 5. Cow/Calf pairs must be entered into 4-HOnline under the "Cow/Calf Pair" animal type in 4-HOnline by May 15th.
- 6. Calves must be entered into FairEntry by July 1st.

Feeder Calves Classes

- 55.01 Cow/Calf Pair
- 55.02 Cow/Calf Heifer Feeder Calf
- 55.03 Cow/Calf Steer/Bull Feeder Calf

Breeding Beef Rules

- 1. Heifer class entries limited to yearling heifers born between **Sept 1st, 2023, to Dec 31st, 2024.**
- 2. Both heifers and cow/calf pairs will be divided into classes by the superintendents according to age, breed and the number entered. Calves involved in the Cow/Calf class are recommended to be at least 2 months old. Calves are not required to have been livestock ID'ed but should have an ear tag. Both cow and calf must be broke to lead and show in cow/calf and feeder calf classes.
- 3. All entries must be registered to show in breed classes, except that

the feeder calves need only to be eligible to be registered.

- -Purebred registration papers are to be turned into the Extension Office no later than July 1st. Registration papers must follow the IJBBA breed specific rules regarding if the papers are in the exhibitor's name or a family farm name. Rules are located at https://ijbba.com/breed-rules/.
- 4. Breeds with fewer than 2 entries will show in AOB (All other breeds) class.
- First and second place heifers and cows in all breeds are eligible to show for Supreme Champion Female (Return Bucket Bottle Breeding Heifer first and second place winners may NOT compete for Supreme Champion Female for that class).
- All registered and commercial heifers will be checked in after steer weigh-in. Registered heifers must be tattooed, and registration papers must be presented at that time. All commercial heifers MUST have ear tags or tattoos.
- 7. Any Commercial Heifer must show as a commercial heifer ONLY. The winner of this class will compete for the overall Supreme Champion Female.

Breeding Beef Classes

- 50.01 Purebred Heifer (Will be shown in breed divided classes)
 50.02 Commercial Heifers
- 50.03 No-Fit Commercial Breeding Heifer

Produce Class Rules

- 1. Any yearling that is an offspring of a former 4-H or FFA heifer project.
- 2. Need at least two of each to separate heifer and steer.
- 3. Produce animal needs to be identified by July 1st in FairEntry.

Produce Classes

- 52.01 Produce of Dam, Heifer
- 52.02 Produce of Dam, Steer

Market Beef - Steers and Heifers

1. The superintendents will divide the entries into classes based on

- final weigh-in weights at the fair.
- 2. Purebred steers will be allowed to show in breed specific class if two or more entries are present.
- 3. Each Exhibitor will be allowed to show a maximum of 5 head of market beef. They may consist of: 1 calf from a pen of 3, 3 halter calves and 1 return bottle/bucket calf.
- 4. Both market steers and market heifers may be entered.
- 5. Market heifers will show in separate classes. The first and second place market heifers will compete for Champion and Reserve Champion Market Heifer, provided they receive a blue ribbon.
- 6. The first and second place market steers in each class will be eligible to compete for Champion and Reserve Champion Market Steer in their weight divisions provided they receive a blue ribbon.
- 7. The top 10 rate of gain calves and top 10 carcass winners will be announced between the Breeding Show and the Market Show.
- 8. A carcass contest will be included and all market beef in the carcass contest will be placed on a grade and yield basis, per scanning information.
- 9. Beef rate of gain will be displayed on the exhibitor's shirt and the judge may use it at their own discretion.
- 10. Return bucket bottle or produce entries may enter their respective classes and are eligible to show in their weight divisions. **Calves must have ear tags from the previous year.**
- 11. Return Bucket Bottle animals showing in the Return Bucket Bottle Market Heifer & Return Bucket Bottle Market Steer classes may NOT compete in any of the classes below.
 - a. 53.01 Angus Purebred Market Steer
 - b. 53.02 All Other Breeds Purebred Steer
 - c. 53.03 Market Steer
 - d. 53.04 Market Heifer

Market Beef - No-Fit Rules

- No-Fit class options will be available for the Individual Market Heifer and Individual Market Steer classes.
- 2. An exhibitor may not show in both the Fitted and No-Fit versions of the same class. The exhibitor may, for example, still enter and show 2 animals in the same Market Steer class, or one animal in

the No-Fit Market Steer and one in the Fitted Market Heifer but may NOT show one No-Fit Market Steer and one Fitted Market Steer.

- No-Fit class selection must be designated in FairEntry by July 1st.
 Entries may NOT be changed from No-Fit to Fitted, or vice versa, during Expo fair.
- 4. No-Fit entries will be shown in a purely "Blow and Go" fashion.

 Animals may be washed and blown dry at fair, and may be clipped at home prior to the Expo, but no products are allowed at the show, including but not limited to mousse, adhesive, Final Bloom, or paint.

Market Beef - No Fit Classes

- 54.01 No-Fit Individual Market Steer
- 54.02 No-Fit Individual Market Heifer

Beef Awards

Champion Dairy Female – Harned Underground Solutions – Tim & Katie Harned

Senior Dairy Cattle Showmanship - Cassie O'Rourke - Grimm Company Real Estate

Junior Dairy Cattle Showmanship - Cassie O'Rourke - Grimm Company Real Estate

Grand Champion Beef Pen of Three – Midwest One Bank Reserve Grand Champion Beef Pen of Three – Cassie O'Rourke – Grimm Company Real Estate

Senior Champion Beef Pen of Three - Mather Cattle Company Intermediate Champion Beef Pen of Three - Collins Family Farm Junior Champion Beef Pen of Three - Rick Bethke Family Champion Rate of Gain Beef Pen of Three- Flander Family Farms Reserve Champion Rate of Gain Beef Pen of Three - Hammen Beef -Jared & Katelyn Hammen

Overall Champion Return Bucket/Bottle - Keokuk County Cattlemen's Association

Overall Reserve Champion Return Bucket/Bottle - Farmers' Cooperative Association

Champion Return Bucket/Bottle Rate of Gain — Sixth & Mae Reserve Champion Return Bucket/Bottle Rate of Gain — Mary Beth Knipfer — Grimm Company Real Estate

Champion Return Bucket Bottle Breeding Heifer – The Feathered Farmhouse

Reserve Champion Return Bucket Bottle Breeding Heifer – In Memory of Joseph Holub

Champion Return Bucket Bottle Market Heifer – Cassie O'Rourke – Grimm Company Real Estate

Reserve Champion Return Bucket Bottle Market Heifer – In Memory of Joseph Holub

Champion Return Bucket Bottle Market Steer – TIP Rural Electric Cooperative

Reserve Champion Return Bucket Bottle Market Steer – The Feathered Farmhouse

Champion Feeder/Prospect Calf – Molyneux & Sons Inc, Travis & Leia Molyneux

Reserve Champion Feeder/Prospect Calf – Mary Beth Knipfer – Grimm Company Real Estate

Champion Cow-Calf - Colbert Feed

Reserve Champion Cow-Calf – Hammen Beef – Jared & Katelyn Hammen

Champion Commercial Heifer - Keoco Auction Company Reserve Champion Commercial Heifer - In Memory of Joseph Holub Champion Angus Heifer - Stoner Farms

Reserve Champion Angus Heifer – Hammen Beef – Jared & Katelyn Hammen

Champion Hereford Heifer - Nathan and Sharon Fritchen Family Reserve Champion Hereford Heifer – In Memory of Joseph Holub Champion Simmental Heifer - Clear Creek Stock Farm - Eugene Greiner Family

Reserve Champion Simmental Heifer – In Memory of Joseph Holub Champion Foundation Simmental Heifer - Dennis Workman Family Reserve Champion Foundation Simmental Heifer – In Memory of Joseph Holub

Champion AOB Breeding Heifer - RJ Farms Trucking
Reserve Champion AOB Breeding Heifer - Mary Beth Knipfer - Grimm

Company Real Estate

Champion No-Fit Breeding Heifer - Valerie Sieren & Family Reserve Champion No-Fit Breeding Heifer – Mary Beth Knipfer – Grimm Company Real Estate

Champion Mini Hereford Breeding – Valerie Sieren & Family Reserve Champion Mini Hereford Breeding – In Memory of Joseph Holub

Supreme Champion Breeding Beef Banner - Clear Creek Stock Farm - Eugene Greiner family

Reserve Supreme Champion Breeding Beef Banner - Pat Snakenberg Family

3rd Place Overall Breeding Beef Banner - Valerie Sieren & Family 4th Place Overall Breeding Beef Banner - Valerie Sieren & Family Champion Produce Beef - Bayer Crop Science – Williamsburg Reserve Champion Produce Beef – The Feathered Farmhouse Champion AOB Market Steer - David & Ann Baetsle Family Reserve Champion AOB Market Steer – Mary Beth Knipfer – Grimm Company Real Estate

Champion Angus Market Steer - Collins Family Farm Reserve Champion Angus Market Steer – The Feathered Farmhouse Champion Mini Hereford Market Steer - Nathan and Sharon Fritchen Family

Reserve Champion Mini Hereford Market Steer – K & M Collins Champion Market Beef No-Fit – Cassie O'Rourke – Grimm Company Real Estate

Reserve Champion Market Beef No-Fit – Steve & Megan Menke Family Champion No-Fit Market Steer – Midwest One Bank

Champion Market Heifer - Dennis & Sheryl Clarahan

Reserve Champion Market Heifer - Dan & Kris Burck

Champion Market Steer – The Feathered Farmhouse

Reserve Champion Market Steer – Fry Family

Champion No-Fit Market Heifer – Feathered Farmhouse

Reserve Champion No-Fit Market Heifer – Feathered Farmhouse

Supreme Champion Market Beef Banner - Keokuk County Cattlemen Association

Reserve Supreme Champion Market Beef Banner - Helmuth Ford 3rd Place Overall Market Beef Banner - Brothers Market

4th Place Overall Market Beef Banner - Keoco Auction Company Champion Market Beef Rate of Gain – Sixth & Mae Reserve Champion Market Beef Rate of Gain - Harned Underground Solutions - Tim & Katie Harned

Senior Beef Showmanship - County Bank

Intermediate Beef Showmanship – Molyneux & Sons Inc, Travis & Leia Molyneux

Junior Beef Showmanship - County Bank

Carcass Contest Department

Division Rules

- 1. Entries Include:
 - Any or all market beef individuals or pens.
 - All swine must be entered.
 - Any or all market sheep individuals or pens.
- 2. All entries must have been shown in the live show to be eligible.
- 3. All carcass projections will be based on real-time ultrasound.
- 4. Fees for all livestock scanning will be deducted from carcass contest premiums.
- 5. Carcass contest premiums will consist of donations from interested 4-H and FFA supporters.
- 6. Point value determination:
 - a. Multiply the number of entries per specie by their prorated units, 10 units per head of beef, 4.5 units per head of swine, and 3.5 units per head of lamb, to obtain the total specie units.
 - b. Divide the total donation collected by the total units of all specie to assign a unit value.
 - c. Multiply the specie units by the unit value to obtain the payout total for that specie.
 - d. Cattle payout= cattle units x unit value. Assign points to each entry. Divide the specie payout by the total points assigned for the specie to obtain the point value.
 - e. Cattle point value= cattle payout/cattle points assigned.
 - f. Entry premium= point assigned x point value.

Beef Contest Rules

1. Entries will be ranked according to the Iowa Beef Center Carcass

- Formula, which is based on "value added" gains per day.
- 2. Carcass premium will be figured by assigning the first-place carcass 75 points, the next place carcass 73 points and on down until a carcass receives 30 points. 30 points will be given to all remaining carcasses entered in the contest.

Swine Contest Rules

- 1.Derby entries will be ranked according to an index: "pounds of muscle gained per day on test." This index is suggested in the National Pork Producers Council Bulletin, "Procedures to Evaluate Market Hogs," and gives approximately equal emphasis to rate of gain and carcass merit.
- 2. Carcass premiums will be figured by assigning the first-place carcass 34 points, the next place carcass with 33 points and on down until a carcass receives 8 points, 8 points will be given to all remaining carcasses entered in the contest.

Sheep Contest Rules

- 1. Entries will be ranked according to the Iowa State University Sheep Carcass Formula.
- 2. Carcass premiums will be figured by assigning the first-place carcass 34 points, the next place carcass with 33 points and on down until a carcass receives 8 points. 8 points will be given to all remaining carcasses entered in the contest.
- 3. Carcasses will be evaluated by real-time ultrasound.
- 4. All pen Lambs entered in the carcass class must be slick shorn.

Carcass Awards

Champion Swine Carcass – Hinnah Farms

Reserve Champ Swine Carcass – Colbert Feed

Champion Sheep Carcass – Kevin Greiner Family

Reserve Champion Sheep Carcass – Rick Bethke Family

Champion Beef Carcass – Keokuk County Cattleman's Association

Reserve Champion Beef Carcass - Keokuk County Cattleman's Association

Champion Beef Pen Of Three Carcass – English Valleys FFA

Reserve Champion Beef Pen of Three Carcass – The Feathered

Farmhouse

Champion Return Bucket/Bottle Carcass – Bayer Crop Science – Williamsburg

Reserve Champion Return Bucket/Bottle Carcass – The Feathered Farmhouse

2025 Carcass Contest Donors

Thank you to all who donated to the carcass contest!

\$200.00 and Up—Gold Sponsorship \$100.00-\$199.00—Silver Sponsorship \$99.00 and Under—Bronze Sponsorship

Carcass donations as of 03/13/2025.

Gold Sponsors

COLBERT FEED COUNTY BANK **EXCEPTIONAL EDGE LLC** FARMERS COOP/VISION AG **GREINER CROP SERVICES** (CORY) **GROVE BROTHERS HOG SLAT** JCM MUTUAL INSURANCE ASSN JOHN & JONA WEBB **KEOKUK COUNTY** CATTLEMANS ASSOCIATION KEOTA VET CLINIC LIBERTYVILLE SAVINGS BANK OZINGA FEED SERVICES PRAIRIE MUTUAL INSURANCE PRODUCERS LIVESTOCK RJ FRY TRUCKING SHEETS CHIROPRACTIC SIGOURNEY BODY SHOP SINCLAIR TRACTOR STRONG SOURCE AG SERVICES THE FEATHERED FARMHOUSE

WHITE STATE BANK

Silver Sponsors

ATWOOD ELECTRIC, INC. BENDER FOUNDRY CHALUPA FAMILY FARMS DAN & KRIS BURCK **DAVID & ANN BAETSLE KEOCO AUCTION KEOTA CUSTOM MEATS** MIDWEST ONE BANK MODERN COOP TELEPHONE CO PATRICK SNAKENBERG FAMILY SHOW STOPPER EQU/VITTETOE INC LIONS CLUB OF SIGOURNEY TIP RURAL ELECTRIC COOPERATIVE THE ROOST TAVERN WAYNE AND JUDY FRANK WC GRETTER & SONS INC

Bronze Sponsors

LYLE INSURANCE
PHELPS AUTO SUPPLY

AXMEAR FABRICATING
CASSIE O'ROURKE - GRIMM
COMPANY REAL ESTATE
HINNAH FARMS
J & S PRECISION AG
JOHN WEHR LAW OFFICE
KEOKUK COUNTY VET CLINIC
KOLOSIK CHIROPRACTIC
CENTER

Herdsmanship Contest

Division Rules

All livestock and small animal exhibitors are automatically entered into the Herdsmanship contest. It is vital that all 4-H/FFA exhibitors put their best foot forward and demonstrate the care that we give to our animals and the hard work that we as a 4-H program put into our projects, as well as how we work as a team.

<u>Judging</u>

A committee independent of 4-H and the fair board will be selected to judge. Those committee members will not be disclosed to the membership as an incentive to participate at all times.

Responsibility

Herdsmanship duties are the responsibility of all exhibitors and club members rather than leaders, advisors, or parents. If an exhibitor is going to be gone for any reason, it is their responsibility to ask another exhibitor to water, feed and care for their animals.

Basis of Scoring

The Herdsmanship judges will use the following scoring guide in judging herdsmanship.

- Animals are as clean as the facilities permit with proper grooming, bedding and care apparent. Animals are to be properly tied and penned. Animals are to always have water available and feed at proper times. Feed and water dishes are to be upright, and any excess spillage always cleaned up.
- Stalls/pens/cages are clean, dry, and neat. Bedding is clean and fresh. Feed/feed pans and buckets clean and in place.
- All manure cleaned out and deposited in designated place continuously throughout the day.
- Tack and feed area should be kept clean, neatly arranged, and out of the way.
- Stall cards displayed neatly, are complete, and remain readable.
- Alley way should be kept clean at all times and free of equipment.
- Exhibitor participated in pre-fair set up and post-fair clean up.

Exhibitor/attendant is courteous.

Time of Judging

Herdsmanship will be checked daily for the duration of the fair with no designated time of day each day.

<u>Award</u>

The Keokuk County Expo Fair Board will award an exhibitor for each species (beef, swine, sheep, & goat) at Awards Night.

4-H Clubs Flowerpot Contest

Club Responsibilities

Pick up materials (flowerpot and soil provided) on Saturday, May 17th from 10:00 - 11:00 AM at the Extension Office. Plant and arrange flowers nicely in container. Water regularly. Bring to Commercial Building on Monday, July 14th by 5:00 PM with club name on container.

Rules

All flowerpots will be displayed and used to decorate the fairgrounds. All flowerpots will be left on the fairgrounds for remainder of the Expo Fair. *Each club is responsible for caring for and watering the plants at the Expo fair* through 9:00 AM on Sunday. Other plants or decorations can be added. No artificial plants or flowers are allowed. Flowerpots will be judged and auctioned. Profits will be dispersed back to the 4-H clubs. Flowerpots will be auctioned during the Queen Contest on the night of Thursday, July 17th. Buyers can pick up their flowerpot on Sunday between 7:00 AM - 8:30 AM or take it home after the auction.

Additional Prizes:

Clover Kids Clubs (K - 3rd grade): 1st Place - \$15 2nd Place - \$5 4-H Clubs (4th-12th grade): 1st Place - \$25 2nd Place - \$15

Thank you to those who purchased a flowerpot at last year's Expo Fair!

Basket Silent Auction

- 1. Any club, group, business, or individual may submit a basket.
- 2. Money raised through this fundraiser will go to the Keokuk County 4-H program, not to the specific clubs.

- 3. Suggested value of basket is \$25-50.
- 4. A sheet should be included reflecting basket theme, contents, and value.
- 5. Baskets are due to the Extension Office by July 1st, 2025.
- 6. Bids must be placed on the sheet by the basket in \$1.00 increments.
- 7. Bids will be taken Monday, July 14th through Saturday, July 19th at 5 PM.

2025 Keokuk County Expo Queen Contest Rules

Superintendent: Carolyn Holm (641) 295-6091

- 1. The last day for entering the Keokuk County Expo Queen contest will be Tuesday, July 1, 2025.
- 2. Interviews will be Sunday, July 13th. Location and time to be determined.
- 3. Each contestant must be at least 16 years of age and not more than 21 years of age on the first day of the 2025 lowa State Fair.
- 4. Contestants must never have been married.
- 5. A county fair queen must reside in the county she represents or an adjoining county if the majority of her activities are in the county she represents. If a fair represents more than one county, the willing contestant must reside in one of the participating counties.
- 6. Each contestant must be an active member of at least one service organization in her community such as church group, Girl Scouts, 4-H, FFA, etc. (Eligibility is not limited to 4-H or FFA membership).
- 7. Each entrant in the State Fair Pageant must be selected from a competitive queen contest at her county fair. If an Iowa fair does not have a contest, it may sanction another queen contest in their county as the "Official County Fair Queen Contest." The winner of this is then eligible to compete at the Iowa State Fair.
- 8. Only winners as indicated under Rule 5 are eligible to represent counties at the state pageant. In the event the county queen in unable to participate, alternates will be considered in order of selection.
- 9. No professional model (one who has had ongoing employment in which modeling was the primary part of the job) is eligible to compete in the state pageant.
- 10. Any contestant who has competed at the State Fair Finals may not

- compete again.
- 11. Any county fair queen selected after the 2024 Iowa State Fair and meeting the above qualifications is eligible for the 2025 pageant.
- 12. The lowa State Fair will accept only one entry per county. Should there be more than one queen contest in the county, it will be the responsibility of the fairs concerned to hold an elimination contest. The only exception to this rule will be in those counties where more than one fair qualifies for membership with the Association of Iowa Fairs. In those cases, both fairs will be eligible to submit candidates for competition.
- 13. It is the responsibility of each contestant to make arrangement for transportation to and from Des Moines.
- 14. The county queens will be the quests of the Iowa State Fair Tuesday, August 5th, through the time of the crowing Saturday evening, August 9th.
- County fairs are requested to select their candidates by competition in which personality, leadership and beauty are judged.
- 16. A competent committee will select the "Iowa State Fair Queen".

 Judging comments are not available to the contestants or county representatives. Judging will be based on the following: personality, attitude, appearance and awareness, leadership and citizenship-contribution to community, overall appearance, charm, poise.
- 17. Each contestant should be prepared to appear in a variety of dress, such as street dress or suit, evening dress and casual wear.
- 18. The winner of the state pageant will be crowned "2025 Iowa State Fair Queen." The 2025 Queen will be required to remain at the Fairgrounds for the remaining time of the 2025 Fair.
- 19. The winner of the state pageant must agree to appear for the Iowa State Fair Board in official capacities as requested throughout the year until her successor is crowned. This includes daily appearances at the 2025 Fair and a couple days at the 2026 Fair. The Iowa State Fair will help with food and transportation expenses for these appearances.
- 20. If the winner cannot reign until a new queen is crowned at the 2026 Fair, she must forfeit her title and all awards associated with

- it to the first runner-up. She may then accept the title and awards of the first runner-up.
- 21. The winning contestant at the Iowa State Fair must agree to accept no other queen title nor endorse any commercial product as "Iowa State Fair Queen" for a period of 12 months following the 2025 Iowa State Fair without the written permission of the Iowa State Fair Board.
- 22. The winning contestant will receive all prizes at the time of the finals with the exception of the scholarship. The scholarships will be presented to her after the 2026 lowa State Fair Queen is selected.
- 23. The reigning 2025 "Iowa State Fair Queen" is expected to conduct herself in a matter that reflects positively on herself, her family and on the Iowa State Fair. Should the reigning "Iowa State Fair Queen" become involved in any activity, including a drug, alcohol or tobacco related offense that reflects negatively on herself, her family or the Iowa STATE Fair, she may be required to forfeit her crown, title and rights on the scholarship award to the first runner-up.
- 24. Should the 2025 "Iowa State Fair Queen" marry or become ineligible before the 2026 queen is crowned, she will forfeit her title, crown, and rights to the scholarship award to the first runner-up. Should the first runner-up become ineligible, she will forfeit title, crown, and rights to the scholarship to the second runner-up.
- 25. The Iowa State Fair Board reserves the right to change and interpret the foregoing rules and regulations at any time as may be deemed expedient.

2024 Keokuk County Expo Fair Queen: Mason Clarahan

This past year of being your Keokuk County
Expo Fair Queen has truly been everything I
had hoped for and more! I remember when I
was little, I would watch beautiful young
women compete for the crown, and I
remember looking up to them as role models. I
am beyond grateful that I have been blessed
with this title and have been able to serve my
county. I wanted to strive as a role model for
the youth and future of our county. I have
gained so many amazing and life-changing
opportunities since taking on the crown. I have
been able to meet so many wonderful queens
at the lowa State Fair during the competition



and gained new lifelong friends. I have learned so many new skills and have been able to serve my county even further with countless opportunities. I have been able to meet some hard-working people on the state and county levels and have been able to learn some valuable lessons from them. I have built so many new connections and met so many incredible people. I was also beyond blessed to get to spend my week this year with my little Miss Ainslee Wood. She's a fantastic example of what a Little Miss is, and I can't wait to finish up my year as queen with her during the fair! But all in all, I am so incredibly blessed and thankful that I have been chosen to represent something that means so much to me. I am forever thankful for the amazing community, friends, and family that have supported me in so many ways. With the memories made so far and the lessons I have learned, I am so excited to make more as I finish up my time as Queen. I would like to thank my family, friends, Expo Fair Board, Extension Council, and Keokuk County, as a whole, for the incredible opportunity to be and serve as your Expo Fair queen.

Your 2024 Keokuk Expo Fair Queen - Mason Clarahan

2025 Keokuk County Exposition Open Classes

Entry date for all Open Class entries:

Tuesday, July 15th: 6:00 PM - 8:00 PM Wednesday, July 16th: 8:00 AM - Noon

Superintendents: Liz Gann, Alisca deRegnier, Carolyn Holm

General Open Class Rules:

- 1. "Best of Show" ribbons will be given in each division, if deserving.
- 2. All exhibitors must fill out an entry blank.
- 3. List the Division Letter, Class #, Category Item #, and your name, address, phone number and exhibitor's number.
- 4. Exhibitors are to fill out their entry tag for the categories they wish to show in. It will be the exhibitor's responsibility to get their entries entered in each superintendent's judging book.
- 5. THERE IS NO ENTRY FEE.
- 6. All entries must be in place and checked in with division superintendent before noon on Wednesday, July 16.
- Exhibitors are limited to <u>two</u> entries per class category item unless otherwise stated.
- 8. Judging on all divisions will be held on Wednesday, July 16 at 1:30 p.m.
- If there is only one entry in a class category item, the judge may award as they see fit. First place money will only be awarded if deserving.
- 10. The original decision of the judge is final.
- 11. All entries must be the product of the exhibitor or someone who has taken an active part in the work.
- 12. The judging book will be the only criteria used for determining payment of premiums.
- 13. Exhibits must be picked up between 7:30 AM and 10:30 AM on Sunday, July 20th. Any articles removed before the release time will forfeit any premium, unless otherwise approved.

Youth Divisions (15-younger)

YA—5 years and under YD— 10 years to 11 years YB—6 years to 7 years YE—12 years to 13 years YC— 8 years to 9 years YF— 14 years to 15 years

Blue ribbon (\$1.50), Red Ribbon (\$1.00) and White Ribbon (\$0.50).

Adult Division16 years and up

Blue ribbon (\$2.00), Red Ribbon (\$1.50) and White Ribbon (\$1.00) prize place premiums will be given in each category item #, if deserving.

Division A – Culinary

Please read all General Rules

**All entries must have the recipe attached TO

- 1. One "Best of Show" and \$10.00-Baked Goods/One "Best of Show" and \$10.00- Canned goods.
- All food products and food preparations used, illustrated, or described must be unquestionably safe. Any exhibit considered to be or to portray a food safety risk will not be accepted, judged, or displayed. All items need the recipe attached to be judged.
 - a. All breads, rolls and cookies are to be exhibited on paper plates.
 - b. All cakes are to be exhibited on covered cardboard, 1" larger than the cake.
 - c. All pies are to be exhibited in foil pans.
 - d. All canned goods must have been canned during the past year (since Expo 2024).
 - e. Canned products must be displayed in Regulation jars, pint, or quart, with brand name on side of the jar.
 - f. Jelly may be displayed in 3/4 pint regulation jars or jelly jars.
 - g. Jars will be opened for judging. Please bring 2 jars of your entry: 1 for judging and one for display.
 - h. Exhibitors using two-piece lids must exhibit with ring in place. No rusting allowed on jars.
 - Following the judging, a small portion or each baked exhibit will be retained for display.
- 3. Unless notified to be the contrary, the remaining portion will be sold with the proceeds used for Open Class expenses.
- 4. Recipes should be printed on a 3x5 inch card. Entries without a recipe card will **NOT be judged.**
- 5. Anyone needing help filling out entry forms, or having questions, about classes, may ask a superintendent for assistance.

CLASS 1 - CAKES, unfrosted

Angel

Food

- 2. Cake with fruit
- 3. Chiffon 4. Chocolate

- 5. Nut
- 6. White Cupcakes, four in paper liners
 - 7. Other than named

CLASS 2, CAKES, decorated

- 1. Birthday/Holiday 2. Cupcakes 3. Two-Layer 4. Other than
- (4)
- Cake
- named

CLASS 3, COOKIES

- Decorated (6)
- 2. Drop Cookies 3. Bars
- (6)
- 4. No Bake (6)

(6)

CLASS 4, BREADS & ROLLS

- Baking Powder Biscuits (4)
- 2. Cinnamon Rolls, unfrosted (4)
- 3. Corn Bread
- 4. Bread Loaf white, wheat, rye, or other
- 5. Swedish Tea Ring
- 6. Pan Rolls (4)
- 7. Other Rolls (4)
- 8. Muffins (4)
- 9. Bread Machine
- 10. Quick Bread
- 11. Other than named

CLASS 5, CANDIES

- 1. Fudge 2. Hard Candy
- 3. Party, misc. 4. Other than
 - named

CLASS 6, PIES

- 1. Fruit Pies
- 2. Nut Pies
- 3. Pumpkin Pie
- 4. Other than named

CLASS 7, CANNED VEGETABLES

1. Any Vegetable

CLASS 8, CANNED FRUIT

1. Any Fruit

CLASS 9, JELLIES (made of juice of fruit)

1. Any Flavor

CLASS 10, JAMS (made of pulp & juice of fruit)

1. Any Flavor

CLASS 11, PRESERVES

1. Any Flavor

CLASS 12, BUTTERS (made by cooking, putting through sieve, adding sugar, cooking until thick)

1. Any Flavor

CLASS 13 - SPICED GOODS, PICKLES & CUCUMBERS

1. Pickles

2. Other Pickled

3. Salsa

(cucumber)

Vegetables

CLASS 14, MEAT

1. Any Meat

CLASS 15, DEHYDRATED OR DRIED FOOD

1. Fruits 2. Meats 3. Vegetables 4. Dried Noodles

Division B – Textiles

Please read all General Rules

- 1. One "Best of Show" and \$10.00 Quilts
- 2. One "Best of Show" and \$10.00 Other Textiles
- All textiles will be judged on general appearance, neatness of design, and material, individuality, and neatness. (MAY BE ENTERED ONLY ONCE).
- 4. Care will be taken to ensure safety of articles, but Expo will not be responsible for loss or damage that may occur.
- 5. Exhibitors are to provide a clear plastic cover for quilts and afghans or any item the exhibitor wishes to protect.
- 6. All articles in this division must be MADE BY THE EXHIBITOR within the past three years.

- 7. All specimens must be completed pieces and shown in clean, sanitary condition.
- 8. Framing and matting of articles in the textile division will not be judged, only the article within the frame.
- 9. Quilts may be entered only once.

CLASS 16, KNITTING

1. Any Item

CLASS 17, CROCHETING

1. Any Item

CLASS 18, AFGHANS

1. Any Item

CLASS 19, RUGS

1. Any Item

CLASS 20, QUILTS

- 1. Antique (25 years or older)
- 3. Quilting by Hand
- 5. T-shirt Quilt

- 2. Applique
- 4. Machine Quilting
- 6. Pieced Quilt 7. Other than named

CLASS 21, SEWING

- 1. Clothing
- 2. Wall Hanging
- 3. Pillows

- 4. Tote Bag or Purse
- 5. Placemats
- 6. Other than named

CLASS 22, MISCELLANEOUS

1. Any Item

Examples: Chicken Scratch, Candle wicking, Embroidery, Needlepoint, Tatting, Cross Stitch, etc.

CLASS 23, HOLIDAY

1. Any Item

Division C - Floriculture

Please read all General Rules

- 1. One "Best of Show" and \$10.00 awarded.
- 2. ALL FLOWERS ARE TO BE SHOWN IN CLEAR GLASS BOTTLE OR JAR.
- 3. Exhibitors are to furnish their own clear glass bottles or jars to exhibit flowers.
- 4. Hanging plants must have a hanger furnished by the exhibitor.
- 5. In Class 24, Artistic Interpretation, no potted plants will be allowed unless otherwise stated. Dried flowers in arrangements will be acceptable with fresh flowers. Absolutely NO artificial flowers or greenery. Arrangements must contain some form of plant life. Dried Mullen seed pod is acceptable in flower arrangements.
- 6. Exhibitors are responsible for their own exhibit.
- 7. If you are exhibiting in the division, you must select your own flowers and make your own arrangements.

CLASS 25, WREATH HANGING

- 1. Natural Dried
- 2. Christmas Wreath

3. Swag

4. Flower Wreath with Silk Flowers

CLASS 26, SPECIMEN BLOOMS

- 1. Asters
- 3. Balloon Flowers
- 5. Cannas, 1 stalk
- 7. Chrysanthemums
- 9. Coreopsis
- 11. Coxcomb
- 13. Delphinium
- 15. Dianthus
- 17. Geranium
- 19. Lily (any), 1 stalk
- 21. Nasturtium
- 23. Petunia (any), 3 sprays
- 25. Rose (any), 1

- 2. Bachelor Button
- 4. Black Eyed Susan
- 6. Calendula
- 8. Coneflowers
- 10. Cornflowers
- 12. Dahlia. 1 bloom
- 14. Daisy
- 16. Gaillardia
- 18. Gladiola, 1 spike
- 20. Marigold, 1 bloom
- 22. Pansy
- 24. Phlox, 1 spray
- 26. Snapdragon, 3

bloom/stem

27. Salvia

29. Sweet Peas

31. Zinnia (any)

stems/stalks/spikes

28. Sunflowers

30. Sweet William

32. Other than named

CLASS 27, POTTED PLANTS

1. Aloe

3. African Violet

5. Caladium

7. Coleus

9. Citrus Tree

11. Fern (any)

13. Geranium (blooming)

15. Norfolk Pine

17. Palm

19. Purple Passion

21. Wondering Jew

23. Planter of 3 or more variety

2. Azalea

4. Begonia

6. Christmas cactus

8. Cactus

10. Dieffenbachia

12. Hoya

14. Gloxinia

16. lvy (any)

18. Philodendron

20. Schefflera

22. Hanging Container

24. Other than named

CLASS 28, PLANTERS

- Any 10" or smaller container
- Any container over 10" with one variety
- Any container over 10" with 3 or more plants

Division D - Art

Please read all General Rules

- 1. One "Best of Show" and \$10.00 awarded.
- 2. Expo will use diligence to ensure safety of articles after their arrival and placement, but in no case will they be responsible for any loss or damage that may occur.
- 3. Any article to be hung must have a good means of hanging.
- 4. All works will be judged on originality of subject, quality of handling of the materials used, appeal and overall representation.
- 5. Each entry should be done by the exhibitor and should not be photocopied.

6. No purchased or internet photos.

CLASS 29, FINE ARTS - PAINTING

- 1. Oil Painting, Still Life
- 3. Oil Painting, Portrait
- 5. Block Print
- 7. Crayon/Tube Painting
- 9. Pastels or Chalk
- 11. China Painting
- 13. Poster Art or Collage

- 2. Oil Painting, Scenery
- 4. Acrylics
- 6. Charcoal
- 8. Pen & Ink
- 10. Watercolor
- 12. Cartoon
- 14. Other than named

CLASS 30 - PENCIL

Graphite Pencil

- 1. Portrait
- 2. Animal(s)
- 3. Still Life

Colored Pencil

- 4. Portrait
- 5. Animal(s)
- 6. Other than named

CLASS 31, TOLE & DECORATIVE PAINTING

1. Barn Board Painting	2. Porcelain/Glass
3. Plaster Figurine	4. Rose Maling
5. Tole on Canvas	6. Tole on Metal
7.Tole on Wood	8. Tole on other

Division E – Photography Please read all General Rules

- 1. One "Best of Show" Color and \$10.00 awarded
- 2. One "Best of Show" Black & White and \$10.00 awarded
- 3. Exhibitors are limited to two prints per class item number.
- 4. Prints must be 5 inches x7 inches or larger, printed on photo paper, matted, or mounted on cardboard (No photo frames allowed).
- 5. Photographs must be taken by the exhibitor but may be developed professionally.
- 6. Exhibits must have hanger. No hard frames.
- 7. No purchased or internet photographs.
- 8. Film and digital photographs will be judged in the same class.

CLASS 32, BLACK & WHITE PHOTOGRAPHY

1. Adults

3. Iowa Places

5. Things & Still Life

7. Series of 3 Photos

9. Plants & Flowers

11. Insects

13. Birds

15. Animals

17. Fairs, Festivals & Parades

19. Toned, Tinted & Solarized

(sepia, toned)

21. Photo printed on wood/canvas/etc.

2. Children

4. USA Places

6. Family Farm

8. Sports

10. Silhouettes

12. Wildlife

14. Landscape

16. Panoramic

18. Theme: "Fun at the Expo

Fair"

20. Other than named

CLASS 32A Professional Photographers

(Same classes available in Class 32)

CLASS 33, COLOR PHOTOGRAPHY

1. Adults

3. Iowa Places

5. Things & Still Life

7. Series of 3 Photos

9. Plants & Flowers

11. Insects

13. Birds

15. Animals

17. Fairs, Festivals & Parades

16. Panoramic

18. Theme: "Fun at the Expo

Fair"

2. Children

8. Sports

4. USA Places

6. Family Farm

10. Silhouettes

14. Landscape

12. Wildlife

19. Other than named 20. Printed on other

CLASS 33A Professional Photographers

(Same classes available in Class 33)

Division F - Crafts

Please read all General Rules

- 1. One "Best of Show" and \$10.00 awarded
- 2. Crafts made from kits are permitted; however, original work will be given preference in judging.
- 3. Expo will use diligence to ensure safety of articles after their arrival and placement, but in no case will they be responsible for any loss or damage that may occur.
- 4. Any article to be hung must have a good means of hanging.
- 5. All works will be judged on originality of subject, quality of handling the materials used, appeal and overall representation.

CLASS 34, CREATIVE ARTS

- 1. Candles
- 3. Jewelry
- Leather work
- 7. Picture or plaque using dried plants or hoop
- 9. Stained Glass
- 11. Wire Art
- 13. Recycled Item
- 15. Tree Decorations
- 17. Other than named

- 2. Decoupage
- 4. Plaster Item
- 6. Novelty Doll
- 8. Soft Sculpture
- 10. String Art
- 12. Plastic Canvas
- 14. Punch Art
- 16. Christmas Stocking

CLASS 35, COUNTRY CRAFTS

- Macramé
- 3. Copper Tooling
- 5. Folk Art
- 7. Reed Weaving
- 9. Clay

- 2. Stenciling
- 4. Tin Punch
- 6. Rag Baskets
- Rag Dolls 8.
- 10. Other than named

CLASS 36, WOOD CARVING & SCULPTURE

- 1. Carving Animals 2. Carving People
- Carving Novelty 3.
- 4. Other than named

CLASS 37, METAL ART SCULPTURE

1. Abstract Metal 2. Metal

CLASS 38, SCRAPBOOKING

Must be displayed in a plastic sleeve.

- 1. Christmas page
- 3. Family page
- 5. "Fun at the Fair" page
- 7. Christmas scrapbook
- 9. 6 inches x 6 inches page
- 11. 12 inches x 12 inches page
- 13. Other than named

- 2. Sports page
- 4. Birthday page
- 6. School page
- 8. Mini album
- 10.8 ½ inches x 11 inches page
- 12. Scrapbook

CLASS 39, RUBBER STAMPING

- 1. Birthday card
- 3. Sympathy card
- 5. Holiday card, other than Christmas techniques
- 7. Ornament
- 9. Holiday treat boxes

- 2. Christmas card
- 4. Collage card
- Special/Advanced stamping techniques
- 8. Holiday treat bag
- 10. Other than named

CLASS 40, REFINISHING

1. Metal

- 2. Upholstered
- 3. Wood

CLASS 41, WOODWORKING

- 1. Doll Furniture
- 2. Dollhouse
- 3. Toys

- 4. Scroll Saw work
- 5. Candleholder
- 6. Clock

- 7. Foot Stool
 10. Miniature Items
- 8. Kitchen Items

11. Miniature Rooms

Wood InlayCoffee Table

13. Other than named

Division G - Fruits & Vegetables Please read all General Rules

1. One "Best of Show" and \$10.00 awarded

CLASS 42, FRUITS & VEGETABLES

- 1. Apples (5)
- 3. Beets (3)

- 2. Beans (6)
- 4. Broccoli (1)

- 5. Cabbage (1)
- 7. Carrots (3)
- 9. Eggplant (1)
- 11. Grapes (4 bunches)
- 13. Herb Display (5 varieties)
- 15. Kohlrabi (2)
- 17. Onions (3)
- 19. Potatoes (3)
- 21. Rhubarb (3)
- 23. Sweet Corn, husks left on (2)
- 25. Cherry or grape tomatoes (8)
- 27. Garden Display, not less than varieties in a basket

- 6. Cauliflower (1)
- 8. Cucumbers (5)
- 10. Gourds, mixed (4)
- 12. Head Lettuce (1)
- 14. Indian Corn (5 ears)
- 16. Lettuce (1 plant in water)
- 18. Peppers (2)
- 20. Pumpkin (1)
- 22. Squash (1)
- 24. Tomatoes (3)
- 26. Turnips (3)
- 28. Other than named (4 specimen)

Division I - Honey

Please read all General Rules

1.One "Best of Show" and \$10.00 awarded

CLASS 45, Honey

1. Comb

2. Bottled

Division J - My Collection

Please read all General Rules

- 1.Please make a display card with your name and a few comments about the collection.
- 2.If there are <u>6 or more entries</u>, one "Best of Show" and \$10.00 will be awarded.
- CLASS 46, 7 YEARS OF AGE & UNDER
- CLASS 47, 8 17 YEARS OF AGE & UNDER
- CLASS 48, 18 YEARS OF AGE & UP

Tallest Corn Stalk Contest

Stalks will be measured from the ground line to the top of the tassel. Crooked stalks will be straightened to measure.

Each contestant may enter only 1 stalk.

Entries- Exhibit Hall

Tuesday, July 15th

6:00 PM - 8:00 PM

Wednesday, July 16th

8:00 AM – Noon

Divisions:

Youth 4 & Under

Youth 5-9

Youth 10-15

1st Place \$5

2nd Place \$3

Place holders will also receive ribbons.

Ugly Cake Contest

Ugly! Ugly as can be! Let your imagination go wild.

Everything on the cake must be edible.

1 entry per person.

Entries- Exhibit Hall

Tues. July 15th 6:00 PM – 8:00

PΜ

Wed. July 16th 8:00 AM – Noon

Divisions:

Youth 4 & Under

Youth 5-9

Youth 10-15

1st Place \$5

2nd Place \$3

Place holders will also receive ribbons.

* Any animal brought in late will not be allowed to show. NO EXCEPTIONS! *

2025 Fair Schedule

Date	Event	Location
Sunday, June 8 th		
12:00 pm	Clothing Event	Extension Office
Sunday, July 13 th		
TBD	Bucket Bottle Interviews	Extension Office
1:00 pm	Flag Raising Ceremony	Expo Fairgrounds
1:00-4:00 pm	Expo Fair Set-Up	Expo Fairgrounds
Monday, July 14th		
8:30-11:30 am	4-H Static Judging	Exhibit Hall
8:30-11:30 am	Clover Kids Exhibit Judging	Extension Office
1:00-2:00 pm	Tie Dye Class (\$15/child)	Commercial
		Building
2:30 pm	4-H Communications	Commercial
	Judging	Building/Extension
		Office
3:00 pm	Kids' Farm Strong	North of
	Competition (Sign-Up at	Commercial
	2:30)	Building
4:00 pm	Magic Show by Jeff Quinn	Commercial
		Building
5:00 pm	4-H Flowerpots Due	Commercial
		Building
6:00-7:00 pm	Mutton Busting (Sign-Up at	Track
	5)	
7:00 pm	Farm Bureau Free Ice	Outside Ticket Gate
	Cream	by Track
7:30 pm	Rodeo	Track
Tuesday, July 15 th		
8:00 am	Free Breakfast (sponsored	Horse Arena
	by B's Sweet Treats)	
9:00 am	4-H/FFA Horse & Pony	Horse Arena
	Show	

9:00-9:15 am	Clover Kids Pet Show	Commercial
	Check-In	Building
9:30 am	Clover Kids Pet Show	Commercial
		Building
11:00 am	4-H/FFA Pet Show	Commercial
		Building
1:00 pm	"Zoo to You" by Blank Park	Commercial
	Zoo	Building
2:00 pm	Cookie Decorating Contest	Commercial
		Building
4:30 pm	Pedal Tractor Pull (Sign-Up	Commercial
	at 4)	Building
5:00 pm	Clover Kids Gardener Fest	Show Ring
5:30 pm	Baby Contest (Sign-Up at 5)	Commercial
		Building
6:00 pm	Clover Kids Graduation	Show Ring
6:00 pm	Rabbit/Poultry Check-In	Livestock Barn
6:00-8:00 pm	Cattle and Sheep may be	Livestock Barn
	brought in	
6:00-8:00 pm	Open Class Check-In	Exhibit Hall
7:00 pm	Little Mr./Ms. Contest	Commercial
	(Sign-Up at 6:30)	Building
Wednesday, July 1	L6 th	
7:00 am	Juice and donuts	Livestock Barn
	(sponsored by Keokuk	
	County Farm Bureau)	
7:00-8:00 am	4-H/FFA Beef Pen of 3	Livestock Barn
	Weigh-In and Scanning	
8:00-9:00 am	4-H/FFA Market Beef	Livestock Barn
	Weigh-In and Scanning	
8:00 am-12:00	Open Class Check-In	Exhibit Hall
pm		
9:00 am	4-H/FFA Breeding Beef	Livestock Barn
	Check-In	
9:00 am	4-H/FFA Sheep/Meat Goat	Livestock Barn
	must be penned	

9:15-10:00 am	4-H/FFA Sheep/Meat Goat Weigh-In and Scanning	Livestock Barn
10:00 am	4-H/FFA Swine must be penned	Livestock Barn
10:00 am	Laura Ernst Cirque du Soleil Show	Commercial Building
10:00-11:30 am	4-H/FFA Swine Weigh-In and Scanning	Livestock Barn
11:00-Noon	All Other 4-H/FFA and Clover Kids Animals Check- In	Livestock Barn
11:00 am-1:00	Family Lunch hosted by	Commercial
pm	Nutrien Keswick	Building
1:00 pm	4-H/FFA & Clover Kids Dog Show	Show Ring
2:00 pm	Drawing Contest	Commercial Building
5:00 pm	4-H/FFA Meal sponsored	Commercial
	by Farmer's Co-Op & Vision	Building
	Ag) & Ice Cream Social	
5:00 pm	Rabbit Show	Show Ring
5:30 pm	Kids Bags Tournament	Commercial
	(Sign-Up at 5)	Building
6:00 pm (or following the rabbit show)	Poultry Show	Show Ring
7:00 pm	Adult Bags Tournament	Commercial
	(Sign-Up at 6:30)	Building
	- Day Sponsored by Farm Bu	
7:00 am	Juice and Donuts sponsored by Colbert Feed	Livestock Barn
8:00 am	4-H/FFA Sheep Show	Show Ring
6:00 pm (or following the sheep show)	4-H/FFA Meat Goat Show	Show Ring

10:00 am	Farm Class Swine	Extension Office
	Interviews	
11:00 am-1:00	4-H/FFA Meal (sponsored	Tent between
pm	by Wyffels Hybrids)	Exhibit Hall &
		Livestock Barn
1:30 pm	Spin Art	Commercial
		Building
3:00-5:00 pm	Bingo	Extension Office
5:30-6:00 pm	4-H Clothing Style	Extension Office
	Show/Awards	
5:30 pm	Food Trucks	Expo Fairgrounds
6:00 pm	Bill Riley Talent Show	Commercial
	(During talent show	Building
	judging: 4-H Awards and	
	Recognition)	
Following the	Queen Contest (during the	Commercial
Talent Show	contest: Friends of the Fair,	Building
	4-H Flower Planter Auction)	
Friday, July 18th		
7:00 am	Free Breakfast (sponsored	Livestock Barn
	by Farmers Co-op)	
8:00 am	4-H/FFA Swine Show	Show Ring
10:00 am	Library Feller Express Life-	Commercial
	Size Dinos	Building
11:00 am-1:00	4-H/FFA Meal (sponsored	Tent between
pm	by Pioneer)	Exhibit Hall &
		Livestock Barn
12:30-2:30 pm	Bingo	Extension Office
3:00 pm	Clover Kids Bucket Bottle	Show Ring
	Show	
4:00 pm (or	4-H/FFA Bucket Bottle	Show Ring
following the	Show	
Clover Kids		
Show)		
F-20 C-00	F D I	
5:30-6:00 pm	Foam Party	Commercial

7:30 pm	Eli Alger & the Faster Horses & Neva Alden Concert	Track
Saturday, July 19th		
7:00 am	Breakfast (sponsored by Agriland FS of Hedrick)	Livestock Barn
8:00 am	4-H/FFA Cattle Show	Show Ring
11:00 am	Sam Retz – Iowa Circus Arts	Commercial Building
11:00 am-1:00 pm	Free Meal Hosted by Brenneman Pork & Maschoffs	Commercial Building
1:00-2:00 pm	Carnival Games	Commercial Building
1:00-3:00 pm	Bingo	Extension Office
5:30 pm	Kid's Figure 8 Race Car Rides	Track
6:30 pm	Figure 8 Races, Kids Night (13 & Under – FREE)	Track
Sunday, July 20 th		
6:00 am	Swine released (all other animals must wait until AFTER swine are gone)	Livestock Barn
7:00-8:00 am	4-H Flower Pot Pick Up	Commercial Building
7:00-8:00 am	All Open Class Exhibits Released	Exhibit Hall
7:00-9:00 am	All 4-H/FFA Exhibits released	Exhibit Hall
9:00 am	All exhibits must be picked up, exhibit area and stalls cleaned	Exhibit Hall



A Special Thank You!

The Keokuk County Expo Board would like to extend our gratitude to the many individuals, businesses, and organizations who have contributed their time, talents, and financial support to help maintain this facility for the 4-H and FFA members for the community.

For Expo fair photos, a calendar of Expo Figure 8 races and events, rental facility fees, and for more information on upcoming events, visit the Keokuk County Expo website at http://expokeokukco.com.



The Extension Office staff would like to thank the 4-H and FFA families, the 4-H and FFA members, the numerous volunteers, the Extension Council, and the Expo Fair Board for their hard work and dedication to grow each Expo Fair and to make it even better than the year before! Your commitment and support does not go unnoticed! We hope you all enjoy your time at the 2025 Expo Fair!

Thank you!Ashley Yedlik, Emily Belvel, and Kelly Albert

In accordance with Federal law and U.S. Department of Agriculture (USDA) civil rights regulations and policies, this institution is prohibited from discriminating on the basis of race, color, national origin, sex, age, disability, and reprisal or retaliation for prior civil rights activity. (Not all prohibited bases apply to all programs.)

Program information may be made available in languages other than English. Persons with disabilities who require alternative means of communication for program information (e.g., Braille, large print, audiotape, and American Sign Language) should contact the responsible State or local Agency that administers the program or USDA's TARGET Center at 202-720-2600 (voice and TTY) or contact USDA through the Federal Relay Service at 800-877-8339.

To file a program discrimination complaint, a complainant should complete a Form AD-3027, USDA Program Discrimination Complaint Form, which can be obtained online at https://www.ocio.usda.gov/document/ad-3027, from any USDA office, by calling 866-632-9992, or by writing a letter addressed to USDA. The letter must contain the complainant's name, address, telephone number, and a written description of the alleged discriminatory action in sufficient detail to inform the Assistant Secretary for Civil Rights (ASCR) about the nature and date of an alleged civil rights violation. The completed AD-3027 form or letter must be submitted to USDA by:

Mail: U.S. Department of Agriculture Office of the Assistant Secretary for Civil Rights, 1400 Independence Avenue SW, Washington, D.C. 20250-9410; or Fax: 833-256-1665 or 202-690-7442; or Email: program.intake@usda.gov. This institution is an equal opportunity provider.

For the full non-discrimination statement or accommodation inquiries, go to www.extension.iastate.edu/legal.